

U.S. Trade in Services: Trends and Policy Issues

Rachel F. Fefer
Analyst in International Trade and Finance

November 3, 2015

Congressional Research Service

7-5700 www.crs.gov R43291

Summary

"Services" refers to a growing range of economic activities, such as audiovisual; construction; computer and related services; energy; express delivery; e-commerce; financial; professional (such as accounting and legal services); retail and wholesaling; transportation; tourism; and telecommunications. Services have become an important priority in U.S. trade flows and trade policy and of global trade in general, accounting for \$710.6 billion of U.S. exports and 80% of U.S. jobs. The types and volume of services that can be traded, however, are limited by their intangibility (as compared to goods), the requirement for direct buyer-provider contact, and other unique characteristics. The Administration is currently negotiating three trade agreements that include services as a significant component. If negotiations are concluded, Congress will consider legislation to implement the agreements.

The United States is the world's largest exporter of services (14.3% of the global total in 2013) and the largest importer (9.8% of the global total in 2013). Rapid advances in information technology and the related growth of global value and supply chains have reduced barriers to trade in services, making an expanding range of services tradable across national borders. A number of economists have argued that "behind the border" barriers imposed by foreign governments prevent U.S. trade in services from expanding to their full potential.

The United States continues to negotiate trade agreements to lower these barriers. It has been a leading force in doing so under the General Agreement on Trade in Services (GATS) in the World Trade Organization (WTO), in free trade agreements, all of which contain significant provisions on market access and rules for liberalizing trade in services, and in a new plurilateral Trade in Services Agreement. The United States is currently negotiating three trade agreements that include trade in services:

- The Trade in Services Agreement (TiSA), a plurilateral agreement outside of the WTO with 22 other countries;
- The Trans-Pacific Partnership (TPP) free trade agreement with 11 other countries; and
- The Transatlantic Trade and Investment Partnership (T-TIP) free trade agreement with the European Union (EU), which would cover the world's two largest providers of and traders in services.

The outlook for these trade negotiations remains uncertain. In each case, participants have difficult issues to address. One issue is whether regional and plurilateral agreements will support or undermine the pursuit of a more extensive, multilateral agreement in the GATS. A related issue is whether participants in regional and plurilateral agreements can or should encourage other countries, such as those with emerging and potentially large services markets—Brazil, China, and India—to join.

Congress and U.S. trade negotiators face other issues, including how to balance the need for effective regulations with the objective of opening markets for trade in services; ensuring adequate and accurate data to measure trade in services to better inform trade policy; and determining whether further international cooperation efforts are needed to improve the regulatory environment for services trade beyond initial market access. This report provides background information and analysis on these and other emerging issues and U.S. international trade in services, in general. In addition, it examines current negotiations, TiSA, TPP, and T-TIP, as they relate to services trade.

Contents

Introduction	1
U.S. Trade in Services	2
Modes of Delivery	2
Overall Trends	2
Geographical Distribution	4
Trade by Services Type	7
World Trade in Services	
Global Value Chains and Services	10
Barriers to Trade in Services	
The Economic Effects of Barriers to Services Trade	12
Services Trade Agreements and Negotiations	14
The WTO and GATS	14
The GATS	14
Services and the Doha Development Agenda (Doha Round)	16
Services in U.S. FTAs	18
Negative List	18
Rules of Origin	
Multiple Chapters on Services	19
Regulatory Transparency	
Regulatory Heterogeneity	
Services in the Current Trade Promotion Authority	
The Proposed Trade in Services Agreement (TiSA)	
The Proposed Trans Pacific Partnership (TPP)	
The Proposed Transatlantic Trade and Investment Partnership (T-TIP)	
Outlook	28
Issues for Congress	28
Figures	
Figure 1. U.S. Cross-Border Trade in Goods and Services, 1992-2014	3
Figure 2. U.S. Services Cross-Border Exports by Geographic Region, 2014	
Figure 3. U.S. Services Cross-Border Imports by Geographic Region, 2014	
Figure 4. U.S. Services Exports through Affiliates, 2013	
Figure 5. U.S. Services Exports by Type of Service	8
Tables	
Table 1. Services Supplied to Foreign and U.S. Markets through Cross-Border Trade and	
Affiliates, 2011-2013	4
Table 2. Commercial Services Trade: Leading Exporters and Importers, 2013	
Table 3. Commercial Services Trade: Leading Exporters and Importers, 2013	

Contacts

Author Contact Information	29
Acknowledgments	30

Introduction

The term "services" refers to an expanding range of economic activities, such as audiovisual, construction; computer and related services; energy; express delivery; e-commerce; financial, professional (such as accounting and legal services); retail and wholesaling, transportation; tourism; and telecommunications. Services account for a majority of U.S. economic activity—68% of U.S. gross domestic product (GDP) and 80% of U.S. civilian employment. Services are an important element across the U.S. economy, at the national, state, and local levels. They not only function as end-use products but also act as the "lifeblood" of the rest of the economy. For example, transportation services move intermediate products along global supply chains and final products to consumers; telecommunications services open e-commerce channels; and financial services provide credits for the manufacture and consumption of goods.

Services have become an important component in U.S. international trade and, therefore, an increasingly important priority of U.S trade policy and of global trade in general. Services accounted for \$711 billion of U.S. exports in 2014.²

Rapid advances in information technology and the related growth of global value and supply chains are making an expanding range of services tradable across national borders. However, the intangibility of services and other characteristics have limited the types and volume of services that can be traded. A number of economists have argued that foreign government barriers prevent U.S. trade in services from expanding to their full potential.³ The United States continues to engage in trade negotiations on multilateral, plurilateral, bilateral and regional agreements to lower these barriers.

Congress has a significant role to play in negotiating and implementing trade liberalizing agreements, including those on services. In fulfilling its responsibilities for oversight of U.S. trade policymaking and implementation, Congress monitors trade negotiations and the implementation of trade agreements. Congress establishes trade negotiating objectives and priorities, including through trade promotion authority (TPA) legislation and consultations with the Administration. More directly, Congress must pass legislation to implement a trade agreement requiring changes to U.S. law before it can enter into force in the United States.

This report provides background information and analysis on U.S. international trade in services. It analyzes policy issues before the United States, especially relating to negotiating international disciplines on trade in services and dealing complexities in measuring trade in services. The report also examines emerging issues and current negotiations, including the Trade in Services Agreement (TiSA), the Trans-Pacific Partnership (TPP), and the Transatlantic Trade and Investment Partnership (T-TIP).

¹ Office of the United States Trade Representative, https://ustr.gov/issue-areas/services-investment/services.

U.S. Department of Labor, *Monthly Labor Review: Industry employment and output projections to 2022*, December 2013.

² U.S. Bureau of Economic Analysis, Trade in Goods and Services table: http://www.bea.gov/international/index.htm.

³ See, for example, J. Bradford Jensen, *Global Trade in Services: Fear, Facts, and Offshoring, Peterson Institute for International Economics*, August 2011, p. 7.

U.S. Trade in Services

Modes of Delivery

The basic characteristics of services (especially compared to goods) are complex due to their intangibility and their ability to be conveyed via various formats, including electronically and direct provider-to-consumer contact. To address this complexity, members of the World Trade Organization (WTO) have adopted a system of classifying four modes of delivery for services to measure trade in services and to classify government measures that affect trade in services in international agreements (see the text box below).

Four Modes of Services Delivery⁴

International agreements on trade in services, including the General Agreement on Trade in Services (GATS), which is administered by the WTO, identify four modes of supply of services:

Mode I—Cross-border supply: The service is supplied from one country to another. The supplier and consumer remain in their respective countries, while the service crosses the border. Example: A U.S. architectural firm is hired by a client in Mexico to design a building. The U.S. firm does the design in its home country and sends the blueprints to its client in Mexico.

Mode 2—Consumption abroad: The consumer physically travels to another country to obtain the service. Example: A Mexican client travels to the United States to attend training on architecture and stays in a U.S. hotel.

Mode 3—Commercial presence: The supply of a service by a firm in one country via its branch, agency, or wholly owned subsidiary located in another country. Example: A U.S. construction firm establishes a subsidiary in Mexico to sell services to local clients.

Mode 4—Temporary presence of natural persons: individual suppliers travel temporarily to another country to supply services. Example: A U.S. computer programmer travels to Mexico to provide training to an employee.

Identifying the various modes of delivery of services is important for measuring the volume of services trade. Each mode requires a different method of measurement, and the data derived from these measurements are not likely to be compatible across the four modes, that is, one cannot combine the data on services traded via Mode I with data derived from services traded via Mode 3 in order to obtain a total. Identifying the modes is also important for policy purposes because issues raised by trade in Mode I can be different from issues raised by trade in another mode. Therefore, knowing the different modes helps to frame policy issues and solutions.

Overall Trends

U.S. international trade in services plays an important role in overall U.S. economy and international trade. Services encompass a range of economic activities including express delivery, transportation and other travel services; royalties and licensing fees for the use of intellectual property rights; express delivery; e-commerce; education services; banking, insurance, and other financial services; accounting, construction, architectural, engineering, legal, and other professional services.

Measurements of trade in services are captured in two types of data: *cross-border trade*, which includes services sold via Modes 1, 2, and 4, described above. The second set of data measures

⁴ The description and examples of modes of delivery are based on, and adapted from, the description contained in Organization of Economic Cooperation and Development (OECD), *GATS: The Case for Open Services Markets*, Paris, 2002, p. 60.

⁵ For example, the purchases by a foreign visitor of a hotel and of other services in the United States are counted as U.S. exports and such purchases by a U.S. visitor to a foreign country are counted as U.S. imports from that country.

services *sold by an affiliate* of a company from one country in the territory and to a consumer of another country (Mode 3).⁶

For cross-border trade, in 2014, services accounted for 30.0% of the \$2,343 billion total U.S. exports (of goods and services) and 16.7% of the \$2,852 billion total U.S. imports. Figure 1 shows that the United States has continually realized surpluses in services trade, which have partially offset large trade deficits in goods trade in the U.S. current account.

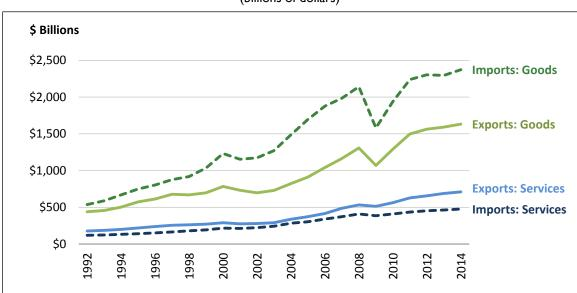


Figure 1. U.S. Cross-Border Trade in Goods and Services, 1992-2014 (billions of dollars)

Source: CRS, based on data from U.S. Department of Commerce, Bureau of Economic Analysis.

Many services require direct contact between the supplier and consumer and, therefore, service providers often need to establish a presence in the country of the consumer through foreign direct investment (FDI). For example, providers of legal, accounting, and construction services usually prefer a direct presence because they need access to expert knowledge of the laws and regulations of the country in which they are doing business and they require proximity to clients.

In 2013 (the latest year for which published data are available), U.S. firms sold \$1,320.9 billion in services to foreigners through their majority-owned foreign affiliates. In 2013, foreign firms sold \$878.5 billion in services to U.S. residents through their majority-owned foreign affiliates located in the United States. The data for cross-border trade and for sales by majority-owned affiliates are not directly compatible due to differences in coverage and classification. Nevertheless, the

⁶ Affiliates are enterprises that are directly or indirectly owned or controlled by an entity in another country to the extent of 10% or more ownership of the voting stock for an incorporated business, or an equivalent interest for an unincorporated business.

⁷ U.S. Bureau of Economic Analysis, online tool http://www.bea.gov/iTable/index_ita.cfm.

⁸ The current account includes trade in goods and services as well as income earned on foreign investments and unilateral transfers.

⁹ U.S. Bureau of Economic Analysis, online tool http://www.bea.gov/iTable/index_ita.cfm.

¹⁰ More information on services data can be found at http://www.bea.gov/international/international_services_definition.htm.

data presented in **Table 1** indicate that, in terms of magnitude, a large proportion of sales of services occur through the commercial presence of companies in foreign markets.

Table 1. Services Supplied to Foreign and U.S. Markets through Cross-Border Trade and Affiliates, 2011-2013

(billions of dollars)

	U.S.	Exports	U.S. Imports			
	Cross-Border Trade	Through U.S owned Affiliates	Cross-Border Trade	Through Foreign- owned Affiliates		
2013	\$687.9	\$1,320.9	\$463.7	\$878.5		
2012	\$656.4	\$1,285.9	\$452.0	\$813.3		
2011	\$627.8	\$1,247.0	\$435.8	\$781.6		

Source: Department of Commerce, Bureau of Economic Analysis, available at http://www.bea.gov.

Although services contribute to the value of manufactured and agricultural products, conventional trade data, which are not on a value-added basis, do not attribute any portion of their traded value to services trade. Data measure exports and imports of goods based on the value of the final product (e.g., medical device or t-shirt). Included in that measurement, but not disaggregated, is the value of such services as research and development, design, transportation costs, and finance, among others, that are imbedded in the final product. However, the Organization of Economic Cooperation and Development (OECD) and the WTO have undertaken a project to measure trade flows based on value-added¹¹ rather than final cost. They estimate that in 2009, close to 50% of the value of U.S. exports of manufactured goods was attributable to services inputs. ¹² This finding suggests a larger role for services in international trade than is reflected in conventional trade data, and is likely to grow in importance with the growth of global supply chains. An economist at Standard Chartered also argues that there are discrepancies in trade statistics, showing that by traditional measures services are only 20% of global exports but, by his estimates of value-added, services account for 45%. ¹³

Geographical Distribution

The United States conducts trade in services (both via cross border trade and FDI) with many different regions of the world (See **Figure 2** and **Figure 3**). Europe accounted for the majority of U.S. cross-border exports, with the United Kingdom (UK) alone accounting for 9% of U.S. services exports and 10% of services imports in 2014. Apart from the UK, 29% of U.S. exports of services went to the rest of Europe, while 32% of U.S. imports of services came from those countries. Canada accounted for 9% of U.S. services exports and 6% of U.S. services imports; China was 6% and 3% respectively, while other Asian and Pacific countries accounted for 16% of both U.S. exports and imports of services in 2014.¹⁴

.

¹¹ Trade in value-added is a statistical approach that estimates the source(s) of value (by country and industry) that is added in producing goods and services for export (and import). It traces the value added by each industry and country in the global supply chain and allocates the value-added to these source industries and countries.

More information on Trade in Value Added can be found at http://www.oecd.org/sti/ind/whatistradeinvalueadded.htm.

¹² OECD, Interconnected Economies: Benefitting from Global Value Chains, Paris, p. 58.

¹³ John Calverley, "The Global Economy Needs More Trade in Services," Wall Street Journal, July 1, 2015.

¹⁴ U.S. Bureau of Economic Analysis (BEA), online tool http://www.bea.gov/iTable/index_ita.cfm. Due to data (continued...)

Other Africa China 2.0% 0.4% 6.0%_ Middle East Canada 3.9% 8.6% Japan 6.6% Rest of Europe 28.7% Rest of Asia Pacific 16.3% Latin America UK 18.5% 9.0%

Figure 2. U.S. Services Cross-Border Exports by Geographic Region, 2014 (Percentage of Total)

Source: CRS, based on data from the Department of Commerce, Bureau of Economic Analysis.

limitations, BEA is not able to disaggregate all services trade data to a country or sector level.

^{(...}continued)

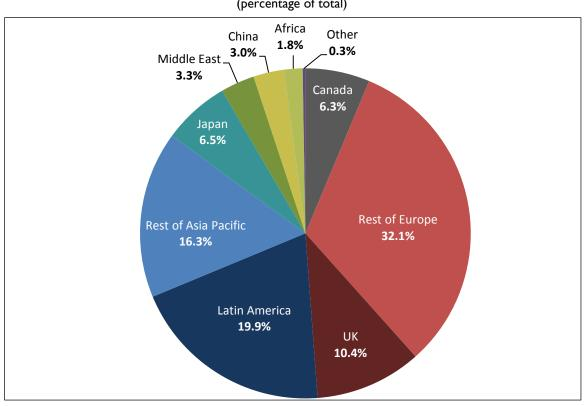


Figure 3. U.S. Services Cross-Border Imports by Geographic Region, 2014 (percentage of total)

Source: CRS, based on data from the Department of Commerce, Bureau of Economic Analysis.

Europe's dominance in U.S. services trade is even more apparent when taking into account services that are provided through multinational corporations (MNCs) (See **Figure 4Error! Reference source not found.**). In 2013 (latest data available), 42% of services supplied by U.S. MNCs were to foreign persons located in European Union countries, 26% to foreign persons located in Asian countries, and 10% to foreign persons located in Canada. In 2013, 58% of sales of services to U.S. persons by U.S. affiliates of foreign-owned MNCs were by MNCs based in European countries; 26% by MNCs based in Asia, Middle East, Africa; and 10% by MNCs based in Canada. ¹⁵

¹⁵ Ibid.

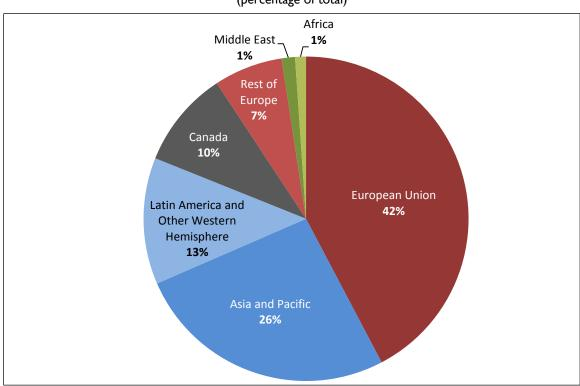


Figure 4. U.S. Services Exports through Affiliates, 2013

(percentage of total)

Source: CRS, based on data from the Department of Commerce, Bureau of Economic Analysis.

Trade by Services Type

The U.S. Bureau of Economic Analysis divides services into nine categories¹⁶:

- Maintenance and repair services;
- Transport;
- Travel (for all purposes including tourism, education);
- Insurance services;
- Financial services;
- Charges for the use of intellectual property (e.g., trademarks, franchise fees);
- Telecommunications, computer, and information services;
- Other business services (e.g., research and development, accounting, engineering); and
- Government goods and services.

¹⁶ As of June 4, 2014, the Bureau of Economic Analysis (BEA) updated its presentation of trade in services to align with the International Monetary Fund Balance of Payments Manual. For additional information, see "Comprehensive Restructuring and Annual Revision of the U.S. International Transactions Accounts," published in the July 2014 BEA Survey of Current Business.

In 2014, U.S. exports covered a diverse range of services (See **Figure 5**). Travel accounted for the largest percent of cross-border U.S. exports at 25%. Royalties and fees generated from intellectual property as well as other business services each contributed another 18%. Transportation and financial services were 13% and 12% respectively of cross-border exports.¹⁷

\$ Billions \$800 Government Goods/ Services n.i.e. \$700 ■ Other Business Services ■ Telecommunications \$600 / Information ■ Use of Intellectual \$500 **Property Charges** ■ Financial Services \$400 ■ Insurance Services \$300 ■ Travel (for all \$200 purposes) ■ Transport \$100 ■ Maintenance/ Repair \$0 2008 2005 2002

Figure 5. U.S. Services Exports by Type of Service (billions of dollars)

Source: CRS, based on data from the Department of Commerce, Bureau of Economic Analysis. **Note:** n.i.e. = not included elsewhere.

Sales of services by MNCs via commercial presence (Mode 3) include a broader range of industries. In 2013 (latest data available), 26% of the value of services sold to foreign persons by U.S.-owned MNCs was from wholesale and retail trade services. Additionally, financial services accounted for 17% of the value; sales of professional services, including computer systems management and design, architectural, engineering, and other professional services for 15%; information-related services for 14%; and "other industries" (a category that includes mining,

¹⁷ Ibid.

utilities, transportation, and other services) for 23%. Manufacturing accounted for the smallest share at 2%, followed by real estate at 3%. ¹⁸

The total value of services supplied to U.S. persons by U.S. affiliates of foreign MNCs was two-thirds the size of the value of services supplied to foreign persons by U.S.-owned MNCs. The composition of the services supplied, though, was similar in both directions. In 2013, for sales of services to U.S. persons by U.S. affiliates of foreign MNCs, wholesale and retail trade accounted for 22%, and financial services providers for 20%. Another 22% was by providers from "other industries."

World Trade in Services

The United States is a major exporter and importer of services in global markets. According to the WTO, if the European Union (EU)²⁰ countries are treated separately, the United States was the largest single-country exporter (14.3%) and importer (9.8%) of global commercial services in 2013 (See **Table 2**). The United States was the second-largest exporter (18.7%) and importer (12.7%) in 2013, if the EU is treated as a single entity (See **Table 3**).

Table 2. Commercial Services Trade: Leading Exporters and Importers, 2013

Rank	Exporter	Value (\$ bn)	Share (%)	Annual % Change	Rank	Importer	Value (\$ bn)	Share (%)	Annual % Change
I	United States	662	14.3	5	I	United States	432	9.8	4
2	United Kingdom	293	6.3	2	2	China	329	7.5	18
3	Germany	286	6.2	8	3	Germany	317	7.2	8
4	France	236	5.1	10	4	France	189	4.3	8
5	China	205	4.4	7	5	United Kingdom	174	4.0	-1
6	India	151	3.2	4	6	Japan	162	3.7	-7
7	Netherlands	147	3.2	12	7	Singapore	128	2.9	4
8	Japan	145	3.1	2	8	Netherlands	127	2.9	7
9	Spain	145	3.1	6	9	India	125	2.8	-3
10	Hong Kong, China	133	2.9	6	10	Russian Federation	123	2.8	18

Source: World Trade Organization, World Trade Report 2014, p. 36.

¹⁸ Ibid. Note that U.S. Bureau of Economic Affairs uses the terms "MNE" to signify multinational enterprises which is equivalent to MNC, "MOUSAs" for majority-owned U.S. affiliates, and "MOFAs" for majority-owned foreign affiliates.

¹⁹ Ibid.

²⁰ As of July 30, 2013, the EU consists of 28 countries with the addition of Croatia.

Table 3. Commercial Services Trade: Leading Exporters and Importers, 2013

Rank	Exporter	Value (\$ bn)	Share (%)	Annual % Change	Rank	Importer	Value (\$ bn)	Share (%)	Annual % Change
ı	Extra-EU(28) exports	891	25.2	6	I	Extra- EU(28) exports	668	19.7	4
2	United States	662	18.7	5	2	United States	432	12.7	4
3	China	205	5.8	7	3	China	329	9.7	18
4	India	151	4.3	4	4	Japan	162	4.8	-7
5	Japan	145	4.1	2	5	Singapore	128	3.8	4
6	Hong Kong, China	133	3.8	6	6	India	125	3.7	-3
7	Singapore	122	3.5	4	7	Russian Federation	123	3.6	18
8	Korea, Republic of	112	3.2	I	8	Korea, Republic of	106	3.1	1
9	Switzerland	93	2.6	5	9	Canada	105	3.1	-1
10	Canada	78	2.2	0	10	Brazil	83	2.5	7

Source: World Trade Organization, World Trade Report 2014, p. 37.

Note: Excludes Intra-EU trade.

Global Value Chains and Services

U.S. firms are leveraging advances in information technology and expanding global value chains to bring goods and services to market. Today, more than half of global manufacturing imports are intermediate goods traveling within supply chains while over 70% of the world's services imports are intermediate services. Intermediate services embedded within a value chain include, not only transportation and distribution to move goods along, but also research and development, design and engineering, as well as business services such as legal, accounting, or financial services. Global value chains have expanded and redefined the role that services play in international trade and increased the number of jobs in the U.S. economy that are tied directly and indirectly to international trade.

The growth of global value chains in which economic activities are fragmented across multiple countries and regions has heightened the interdependence and interconnectedness of economies. U.S. industries could potentially gain access to a wider marketplace for raw materials, less expensive labor, lower production costs, as well as talents and specializations from across the world. By creating global supply chains, businesses may increase productivity and efficiency, lower costs, and create new offerings for companies and consumers. Using global supply chains, however, entails potential costs and risks. Managing a complex supply chain across countries and/or time zones can be difficult and create additional costs. Some analysts point out that the benefits of increasingly interconnected supply chains may also be offset by potential costs

²¹ OECD, Interconnected Economies: Benefitting from Global Value Chains – Synthesis Report, 2013.

associated with over-reliance on foreign or dispersed suppliers, or increased exposure or vulnerability to external shocks from abroad, such as environmental disaster (e.g., earthquake) or market disturbances (e.g., financial crash or truck driver strike).²²

Barriers to Trade in Services

Because of the fundamental differences between goods and services, the impediments that service providers face are often different from those faced by goods suppliers. Many impediments in goods trade—tariffs and quotas, for example—are at the border.

By contrast, restrictions on services trade occur largely within the importing country, "behind the border" barriers. Some of these restrictions are in the form of government regulations. The right of governments to regulate service industries is widely recognized as prudent and necessary to protect consumers from harmful or unqualified providers. For example, doctors and other medical personnel must be licensed by government-appointed boards; lawyers, financial services providers, and many other professional service providers must be also certified in some manner. In addition, governments apply minimum capital requirements on banks to ensure their solvency. Each government can determine what it deems to be a prudent level of regulation. However, one concern in international trade is whether these regulations are applied in a discriminatory and unnecessarily trade restrictive manner to foreign service providers that limits market access. Because services transactions more often require direct contact between the consumer and provider than is the case with goods trade, many of the "trade barriers" that foreign companies face pertain to the establishment of a commercial presence in the consumers' country in the form of direct investment (Mode 3) or to the temporary movement of providers and consumers across borders (Modes 2 and 4).

The GATS under the WTO identifies specific "market access" restrictions as proscribed under its provisions. These include limits on the following: the number of foreign service suppliers, the total value of service transactions or assets, the number of transactions or value of output, the type of legal entity or joint venture through which services may be supplied, and the share of foreign capital or total value of foreign direct investment.

In many cases the impediments are government regulations or rules that are ostensibly legitimate but may intentionally or unintentionally discriminate against foreign providers and impede trade. Examples of such barriers include the following:

- restrictions on international payments, including repatriation of profits, mandatory currency conversions, and restrictions on current account transactions;
- requirements that foreign professionals pass certification exams or obtain extra training that is not required for local nationals;
- forced localization requirements;
- restrictions on data flows and information transfer imposed to protect data and maintain privacy or other localization requirements;
- "buy national" requirements in government procurement;
- lack of national treatment in taxation policy or protection from double taxation;

-

²² Aaditya Mattoo, Services Trade and Regulatory Cooperation, E15, July 2015, http://e15initiative.org/.

- government-owned monopoly service providers and requirements that foreign service providers use a monopoly's network access or communications connection providers;
- government subsidization of domestic service suppliers;
- discriminatory licensing and certification of foreign professional services providers;
- restrictions on the movement of personnel, including temporary business visa and work permit restrictions; and
- limitations on foreign direct investment, such as: equity ceilings; restrictions on the form of investment and rights of establishment, that is, a branch, subsidiary, joint venture, etc.; and requirements that the chief executive officer or other highlevel company officials be local nationals or that a certain proportion of a company's directors be local nationals.²³

The Economic Effects of Barriers to Services Trade

Measuring the effects of trade barriers in general, and barriers to trade in services in particular, is challenging. This challenge occurs because the most significant barriers to trade in services are nontariff measures that are not readily quantifiable. Economists have constructed methods to at least estimate the effects, which can help to inform trade policy. However, these studies have limitations, are sensitive to the assumptions made, and may not necessarily reflect the entire range of factors influencing trade flows.

Most economists argue that by reducing overall barriers to trade in services, economies can more efficiently allocate resources, increasing general economic welfare. Opponents of liberalization in trade in services argue, however, that the United States would be forced to relinquish some regulatory control that could affect the viability of service sectors

Economists at the Peterson Institute for International Economics (PIIE) published the results of one such method in several related studies. They first determined that U.S. trade in "business services"—a category that includes such activities as information, financial, scientific, and management services—is lower than one might expect given U.S. comparative advantage in those services. To come to this conclusion, the PIIE economists first determined that many business services are tradable, that is, capable of being sold from one region to another because many of them are "traded" between regions within the United States. Based on these assumptions, they compared the trade profiles of manufacturing firms and those of service firms and concluded that while about 27% of U.S. manufacturing firms export, only 5% of U.S. firms providing business services engage in exporting, even though the United States has a comparative advantage in business services. The PIIE study concludes that foreign government trade barriers are a major factor in the relatively low participation of U.S. service providers in trade. It also calculated the export/total sales ratios of manufacturing firms compared to business services firms, with the former being 0.20 and the latter 0.04. The study argues that if the ratio of business services could be raised to 0.1 or half of the manufacturers' ratio, it would increase total U.S. goods and services exports by 15%. ²⁴ Given that four-fifths of the U.S. private sector workforce is in services, a

²³ OECD, Working Party of the Trade Committee Assessing Barriers to Trade in Services—Revised Consolidated List of Cross-Sectoral Barrier, Paris, February 28, 2001.

²⁴ Gary Hufbauer, J. Bradford Jensen, and Sherry Stephenson, *Framework for the International Services Agreement*, Peterson Institute for International Economics, Policy Brief, Number PB12-10, April 2012, p. 19.

change in the ratio of exporting service businesses could have a significant impact.²⁵ Presumably, U.S. imports of services would also increase.

Nontariff barriers for services specifically related to digital trade and data flows establish restrictions that may impact what a firm offers in a market or how it operates. For example, data transfer regulations that restrict cross-border data flows ("forced" localization barriers to trade), such as requiring locally based servers, may limit the type of financial transactions and services that a firm can sell in a given country (see text box below). Similarly, country-specific data regulations may create a disincentive for U.S. firms to invest in certain markets if a firm is hindered in its ability to export its own data from a foreign affiliate to a U.S.-based headquarters in order to aggregate and analyze information from across its global operations. The proponents of data localization seek to ensure privacy of citizens, security, and domestic control. Others point out that maintaining data within a country does not necessarily guarantee security or protect a country from exposure to foreign attacks. Opponents of localization restrictions on digital trade also point to lost efficiencies and increased costs of not allowing a free flow of information across borders. According to the U.S. International Trade Commission, based on 2014 estimates, decreasing barriers to cross -border data flows would increase GDP in the United States by 0.1 to 0.3 percent. The proposed property in the United States by 0.1 to 0.3 percent.

Localization Requirements as Trade Barriers

Localization requirements by other countries can create trade barriers to U.S. businesses, whether in developed or developing economies. For example, under a Canadian federal initiative to consolidate information technology services across 63 Canadian federal government email systems, the government prohibits the contracting company from allowing data to go outside of Canada based on a national security rationale. U.S. firms leveraging new technologies such as cloud-based services are therefore precluded from competing for the project. Also citing national security and consumer rights, China recently asked U.S. technology firms to promise to store Chinese user data only in China and provide the Chinese government authorities access to that data. Agreeing to such promises creates a challenge for U.S. companies seeking to do business in the growing Chinese market.²⁸

An OECD study on services trade restrictions analyzed the relationship between services trade restrictions, cross-border trade in services, and trade in downstream manufactured goods.²⁹ The study finds that more restrictive countries not only import less in services but also export less, suggesting that restrictions also hurt the competitiveness of domestic industry. The negative effect of trade restrictions holds true across the various service sectors the researchers investigated, with STRIs having the largest impact on financial services.

According to the OECD Service Trade Restrictiveness Index (STRI),³⁰ the United States has a relatively open and competitive business environment in comparison to the 40 countries included

²⁵ U.S. Chamber of Commerce, *Trade in Services Agreement*, Issue Brief, April 16, 2015, https://www.uschamber.com/

²⁶ For more on data vulnerabilities and cybersecurity, see CRS Report R43317, *Cybersecurity: Legislation, Hearings, and Executive Branch Documents*, by Rita Tehan.

²⁷ United States International Trade Commission, *Digital Trade in the U.S. and Global Economies*, *Part* 2, 2014, pp. 13-14.

²⁸ Ambassador Michael B.G. Froman, 2015 National Trade Estimate Report on Foreign Trade Barriers, Office of the United States Trade Representative, 2015, p. 150.

Paul Mozur, "China Tries to Extract Pledge of Compliance From U.S. Tech Firms," New York Times, September 16, 2015.

²⁹ Nordås, H. K. and D. Rouzet (2015), "The Impact of Services Trade Restrictiveness on Trade Flows: First Estimates", OECD Trade Policy Papers, No. 178, OECD Publishing.

³⁰ OECD, Services Trade Restrictiveness Index, http://www.oecd.org/tad/services-trade/services-trade-restrictiveness-(continued...)

in the study. The United States scored as the most open country for sound recording, motion pictures, and distribution services, as reflected by the highly competitive U.S. industry in these sectors. On the other hand, the study identifies air transport, maritime transport, and courier services as the U.S. business sectors with the most restrictions impacting foreign firms seeking to do business in the country.

Services Trade Agreements and Negotiations

The United States is working with trading partners to develop and implement rules on several fronts in order to reduce barriers and facilitate trade in services without infringing on the sovereign rights of governments to regulate services for prudential and sound regulatory reasons. The broadest and most challenging in terms of the number of countries involved are the multilateral rules contained in the GATS that entered into force in 1995 and are administered by the 161-member World Trade Organization (WTO). The United States has also sought to go beyond the GATS (WTO-plus) under more comprehensive rules in the free trade agreements (FTAs) it has in force and in ongoing negotiations on the TiSA, TPP, and T-TIP. The U.S. overall objective in each of these for a has been to establish a more open, rules-based trade regime that is flexible enough to increase the flow of services and to take into account the expansion of types of services, but clear enough to not impede the ability of governments to regulate the sectors.

One complication for the United States is that while trade negotiations are handled by the federal government, it is often the states that regulate services, including licensing and certification requirements. While regulations may vary across states, they all must comply with the commitments made by the federal government in international trade agreements.

The WTO and GATS

The seeds for multilateral negotiations in services trade were planted more than forty years ago. In the Trade Act of 1974, Congress instructed the Administration to push for an agreement on trade in services under the General Agreement on Tariffs and Trade (GATT) during the Tokyo Round negotiations. While the Tokyo Round concluded in 1979 without a services agreement, the industrialized countries, led by the United States, continued to press for its inclusion in later negotiations. Developing countries, whose service sectors are less advanced than those of the industrialized countries, were reluctant to have services included. Eventually services were included as part of the Uruguay Round negotiations launched in 1986.³¹ At the end of the round in 1993, countries agreed to a new set of rules for services, the GATS, and a new multilateral body, the WTO, to administer the GATS, the GATT, and the other agreements reached.

The GATS

The GATS provides the first and only multilateral framework of principles and rules for government policies and regulations affecting trade in services among the 161 WTO countries representing many levels of economic development. In so doing, it provides the foundation or

index.htm.

Congressional Research Service

^{(...}continued)

³¹ Geza Feketekuty, International Trade in Services: An Overview and Blueprint for Negotiations, American Enterprise Institute,. Ballinger Publishers. 1988, p. 194.

floor on which rules in other agreements on services are based. As with the rest of the WTO, the GATS has remained a work in progress. The agreement is divided into six parts.³²

Part I (Article I) defines the scope of the GATS. It provides that the GATS applies:

- to all services, except those supplied in the routine exercise of government authority;
- to all government barriers to trade in services at all levels of government—national, regional, and local; and
- to all four modes of delivery of services.

Part II (Articles II-XV) presents the "principles and obligations," some of which mirror those contained in the GATT for trade in goods, while others are specific to services. They include

- unconditional *most-favored-nation (MFN), nondiscriminatory treatment* services imported from one member country cannot be treated any less favorably than the services imported from another member country;³³
- transparency—governments must publish rules and regulations;
- reasonable, impartial, and objective administration of government rules and regulations that apply to covered services;
- *monopoly suppliers* must act consistently with obligations under the GATS in covered services;
- a member incurring *balance of payments difficulties* may temporarily restrict trade in services covered by the agreement; and
- a member may circumvent GATS obligations for *national security purposes*.

Part III (Articles XVI-XVIII) of the GATS establishes market access and national treatment obligations for members. The GATS—

- binds each member to its commitments once it has made them, that is, a member country may not impose less favorable treatment than what it has committed to;
- prohibits member-country governments from placing limits on suppliers of services from other member countries regarding the number of foreign service suppliers, the total value of service transactions or assets, the number of transactions or value of output, the type of legal entity or joint venture through which services may be supplied, and the share of foreign capital or total value of foreign direct investment;
- requires that member governments accord service suppliers from other member countries *national treatment*, that is, a foreign service or service provider may not be treated any less favorably than a domestic provider of the service; and
- allows members to negotiate further reductions in barriers to trade in services.

³² This description of the GATS is based on WTO Secretariat—Trade in Services Division. *An Introduction to the GATS*, October 1999, available at http://www.wto.org. Not all services issues were resolved when the Uruguay Round was completed in 1993.

³³ The GATS differs from the GATT in that it has allowed members to take temporary exemptions to MFN treatment. The exemptions are listed in a special annex to the GATS. The GATS allows only these one-time exemptions. The GATS (as is the case of the GATT) also allows MFN exemptions in the cases of regional agreements.

Importantly, unlike MFN treatment and the other principles listed in Part II, which apply to all service providers more or less unconditionally, the obligations under Part III are restricted. They apply only to those services and modes of delivery listed in each member's schedule of commitments. Thus, unless a member country has specifically committed to open its market to service suppliers in a particular service that is provided via one or more of the four modes of delivery, the national treatment and market access obligations do not apply. This is often referred to as the *positive list* approach to trade commitments. Each member country's schedule of commitments is contained in an annex to the GATS.³⁴ The schedules of market access commitments are, in essence, the core of the GATS.

Parts IV-VI (Articles XIX-XXIX) are technical elements of the agreement. Among other things, they require that, no later than 2000, the GATS members start new negotiations (which they did) to expand coverage of the agreement and that conflicts between members involving implementation of the GATS are to be handled in the WTO's dispute settlement mechanism. The GATS also includes eight annexes, including one on MFN exemptions. Another annex provides a "prudential carve out," that is, a recognition that governments take "prudent" actions to protect investors or otherwise maintain the integrity of the national financial system. These prudent actions are allowed, even if they conflict with obligations under the GATS.

Not all of the issues in services were resolved when the Uruguay Round negotiations ended in 1994. Fifty-six WTO members, mostly developed economies, negotiated and concluded an agreement in 1997 in which they made commitments on financial services. The schedules of commitments largely reflected national regimes already in place. Furthermore, 69 WTO members negotiated and concluded an agreement in 1997 on telecommunications services. That agreement laid out principles on competition safeguards, interconnection policies, regulatory transparency, and the independence of regulatory agencies. Both agreements were added to the GATS as protocols. Today, a total of 108 WTO members have made some level of commitment to facilitate trade in telecommunications services.

Services and the Doha Development Agenda (Doha Round)

Article XIX of the GATS required WTO members to begin a new set of negotiations on services in 2000 as part of the so-called WTO "built-in agenda" to complete what was unfinished during the Uruguay Round and to expand the coverage of the GATS to further liberalize trade in services. However, because no agreement was reached, the services negotiations were folded—along with agriculture and nonagriculture negotiations—into the agenda of the Doha Development Agenda (Doha Round) round that was launched in December 2001.³⁸

U.S. priorities in the services negotiations included the following areas:

³⁴ More information on GATS schedules can be found at https://www.wto.org/english/tratop_e/serv_e/guide1_e.htm.

³⁵ Marchetti, Juan A., *Financial Services Liberalization in the WTO and PTAs*, in Juan A. Marchetti, Juan A. and Martin Roy, (eds), *Opening Markets for Trade in Services: Countries and Sectors in Bilateral WTO Negotiations*, World Trade Organization, Cambridge University, 2008, p. 323.

³⁶ Tuthill, L. Lee and Laura B. Sherman, *Telecommunications: Can Trade Agreements Keep Up with Technology?*, in Marchetti, Juan A. and martin Roy, (eds), *Opening Markets for Trade in Services: Countries and Sectors in Bilateral WTO Negotiations*, World Trade Organization, Cambridge University, 2008.

³⁷World Trade Organization, *Services: Sector by Sector Telecommunications services*, https://www.wto.org/english/tratop_e/serv_e/telecom_e/telecom_e.htm.

³⁸ For more information, see CRS In Focus IF10002, *The World Trade Organization at 20*, by Ian F. Fergusson.

- removing unnecessary restrictions on foreign providers establishing a commercial presence;
- improving the quality of commitments from what was established originally in the GATS;
- regulatory transparency so that foreign services providers are better informed about host country regulations that may affect them; and
- expanding market access in financial services, telecommunication services, express delivery, energy services, environmental services, distribution services, education and training services, professional services, computer and related services, and audiovisual and advertising services.

In general, the Doha Round has been characterized by persistent differences among developed and developing countries on major issues in tariffs and nontariff barriers for goods, services, and agriculture. With respect to services, despite continued meetings, the Doha Round discussions appear to have stalled. Several possible reasons can be cited for the slow speed of progress. One is the division between developed countries that have advanced services sectors employing highly skilled labor and developing countries with less-developed service industries. The former group, including the United States and the EU, seeks market opportunities for its services providers and has been more willing to open its markets to competition. The latter group, which includes China, India, and Malaysia, has been more protective of its domestic services providers.³⁹

The lack of progress in the agriculture and nonagriculture market access (NAMA) negotiations in the Doha Round has also affected the services negotiations. Some developing countries asserted that they would not improve their offers until the United States and the EU commit to reduce their agriculture subsidies. In addition, the "single undertaking" principle, under which the members conducted the Doha Round, means success in one area of the negotiations, required success in all areas.

Another reason for the slow progress could be the complexity of the agenda of the services negotiations and the number of players involved. The term "services" includes a broad range of economic activities, many with few characteristics in common except that they are not goods. The trade barriers exporters faces differ across service sectors, making the formulation of trade rules a significant challenge. For example, licensing regulations are especially important to professional service providers, such as lawyers and medical professionals, while data transfer regulations are important to financial services providers. Furthermore, services negotiations include many participants. In addition to trade ministers, they include representatives of finance ministries and regulatory agencies, many of whom do not consider trade liberalization a primary part of their mission. In addition, negotiators have found it difficult to formulate mechanisms that distinguish between government regulations that are purely protectionist and those that have legitimate purposes.

³⁹ J.Bradford Jensen, *Global Trade in Services: Fear, Facts, and Offshoring,* Peterson Institute for International Economics, August 2011, pp. 150-151.

⁴⁰ Bernard Hoekman, and Aaditya Mattoo, *Regulatory Cooperation and the General Agreement on Trade in Services*, Cordell Hull Institute, Trade Policy Roundtable, October 1, 2007, p. 9.

WTO Doha Round Negotiations on Services: Latest Developments

The latest Ministerial Conference was in 2013 in Bali, Indonesia, during which ministers adopted the "Bali Package." As part of the package, the Council for Trade in Services agreed to operationalize the use of the LDC Services Waiver which was adopted in 2011 to support growth of services trade in least-developed countries (LDCs). At the latest count, 37 WTO members had notified to the Council for Trade in Services the specific sectors and modes for which they will provide LDCs with preferential treatment. In September 2015, the United States notified the specific sectors for which its 15-year waiver would offer preferential treatment, including multiple professional services as well as telecommunications, higher education and entertainment among other services listed. The waivers only apply to Modes 1, 2, and 3, of supply and not Mode 4 (the temporary movement of people).⁴¹

Frustration with the Doha Round negotiations has likely contributed to the proliferation of bilateral and regional trade agreements that include provisions on services and services-related activities (for example, foreign direct investment) and for alternative frameworks.

Services in U.S. FTAs

The United States has made services a priority in each of the 15 FTAs it has negotiated that cover trade with 20 countries (including the U.S.-Canada FTA, which was superseded by the entry into force of the North American Free Trade Agreement (NAFTA) on January 1, 1994). While the specific treatment of services differs among the FTAs because of the status of U.S. trade relations with the partner(s) involved and the evolution of issues involved, the FTAs share some characteristics that define a framework of U.S. policy priorities. Some of the major characteristics are examined below. Some of these aspects reaffirm adherence to principles embedded in the GATS, while others go beyond the GATS.

Negative List

Each U.S. FTA uses a negative list in determining market access and national treatment coverage and commitments from each partner. A negative list means that the FTA provisions for market access and national treatment apply to all categories and subcategories of services in all modes of delivery, unless a party to the agreement has listed a service or mode of delivery as an exception. The negative list also implies that a newly-created or domestically-provided service is automatically covered under the FTA unless it is specifically listed as an exception in an annex to the agreement. The negative list approach is widely considered to be more comprehensive and flexible than the positive list which is used in the GATS and which some other countries use in their bilateral and regional FTAs.

Rules of Origin

Under FTAs in which the United States is a party, any service provider is eligible irrespective of ownership nationality as long as that provider is an enterprise organized under the laws of either the United States or the other party(ies) or is a branch conducting business in the territory of a party. Such criteria potentially expand the benefits of the FTA to service providers from other countries that are not direct parties to the FTA. For example, a U.S. subsidiary of a Canadian-owned insurance company would be covered by the U.S.-South Korea FTA. The FTAs do allow one party to deny benefits to a provider located in the territory of another party, if that provider is

⁴¹ World Trade Organization, "Eleven Members Notify Preferential Measures in Support of LDC Services," *WTO:* 2015 News Item, July 31, 2015. Bryce Bashchuk, "U.S. Unveils WTO Services Waiver," *Bloomberg BNA*, September 4, 2015.

owned or controlled by a person from a nonparty country and does not conduct substantial business in the territory of the other party, or if the party denying the benefits does not otherwise conduct normal economic relations with the nonparty country.⁴²

Multiple Chapters on Services

In many U.S. FTAs, trade in services spans several chapters indicating their prominence in U.S. trade policy, the complexity in addressing services trade barriers, and the specificity of U.S. trade policy negotiating objectives. Each FTA has a specific chapter on cross-border trade in services—trade by all modes except commercial presence (Mode 3). This chapter requires the United States and the FTA partner(s) to accord nondiscriminatory treatment—both MFN treatment and national treatment—to services originating in each other's territory. The agreement prohibits the FTA partner-governments from imposing restrictions on the number of service providers, the total value of service transactions that can be provided, the total number of service operations or the total quantity of services output, or the total number of natural persons that can be employed in a services operation. In addition, the governments cannot require a service provider from the other FTA-partner to have a presence in its territory in order to provide services. The FTA partners may exclude categories or subcategories of services from the agreement, which they designate in annexes.

Each U.S. FTA also contains a chapter on foreign direct investment, including service providers that have a commercial presence (Mode 3) in the territory of an FTA partner and a chapter on intellectual property rights (IPR), which is also relevant to services trade. ⁴³ In addition, many U.S. FTAs contain separate provisions or chapters on specific service categories which have been priority areas in U.S. trade policy. They include the following:

- **Financial Services:** The FTAs define financial services to "include all insurance and insurance-related services, and all banking and other financial services, as well as services incidental or auxiliary to a service of a financial nature." Among other things, the financial services chapter allows governments to apply restrictions for prudential reasons and allows financial service providers from an FTA partner to sell a new financial service without additional legislative authority, if local service providers are allowed to provide the same service.
- **Telecommunication Services:** The United States and trading partners agree that enterprises from each other's territory are to have nondiscriminatory access to public telecommunications services. For example, both countries will ensure that domestic suppliers of telecommunications services who dominate the market do not engage in anticompetitive practices. They also ensure that public telecommunications suppliers provide enterprises based in the territory of the

⁴² These rules of origin are discussed in the context of the U.S.-Australian FTA in United States International Trade Commission, *U.S.-Australia Free Trade Agreement: Potential Economywide and Selected Sectoral Effects*, Investigation No. TA-2104-11, May 2004, p. 87, and Centre for International Economics (Australia), *Economic Analysis of the AUSFTA: Impact of the Bilateral Trade Agreement with the United States*, April 2004, p. 16. Under the U.S.-Australian FTA, for example, a relevant provision is contained in Chapter 10 which applies to cross-border services. An enterprise of a Party is defined as "an enterprise organized or constituted under the laws of a Party; and a branch located in the territory of a Party and carrying out business activities there...." (Article 10.14(2)). The exceptions are contained in Article 10.11 (Denial of Benefits). Similar provisions are contained in other U.S. FTAs.

⁴³ Services are also indirectly covered in U.S. bilateral investment treaties (BITs). For more information on BITs, see CRS Report R43052, *U.S. International Investment Agreements: Issues for Congress*, by Shayerah Ilias Akhtar and Martin A. Weiss.

- FTA partner with interconnection, number portability, dialing parity, and access to underwater cable systems.
- e-commerce/Digital Trade: The FTAs include provisions to ensure that electronically supplied services are treated no less favorably than services supplied by other modes of delivery and that customs duties are not to be applied to digital products whether they are conveyed electronically or via a tangible medium such as a disk. Recent and ongoing trade negotiations seek to ensure open digital trade by prohibiting "forced" localization or other requirements that limit cross-border flows.

Regulatory Transparency

Many U.S. FTAs require FTA partners to practice transparency when implementing and developing domestic regulations that affect services. In particular, the FTAs require the partner countries to provide notice of impending investigations that might affect service providers from the other partner(s). The FTAs go beyond the transparency provisions in the GATS by providing mechanisms for interested parties to comment on proposed regulations and appeal adverse decisions.

Regulatory Heterogeneity

In addition to market access restrictions, firms operating in multiple countries or having a global supply chain may be subject to an array of local regulations that vary in each market, and impact the services that firms can access or sell. This regulatory heterogeneity, while neither discriminatory nor anti-competitive, may increase operational costs and thereby limit a firm's ability to do business in a foreign market. Regulatory cooperation, such as when countries or regions harmonize to common standards or establish mutual recognition, can help minimize the impact of the differing regulatory regimes. Regulatory cooperation to ease trade in services may occur outside or within the context of trade agreement negotiations. Regulatory cooperation in financial services under the Basel Committee on Banking Supervision that drafted BASEL III is one example of international regulatory cooperation happening outside of FTA negotiations. The U.S.-South Korea FTA is one example of using FTA negotiations to address differing regulatory regimes for services.

A Recent Case Study: The U.S.-South Korea FTA (KORUS FTA)46

On March 15, 2012, the U.S.-South Korean FTA (KORUS FTA) entered into force. Industry representatives referred to the services-related provisions of the agreement as "the gold standard" for the treatment of services in FTAs. However, concerns have been raised regarding implementation and the effectiveness of the agreement's provisions. Examining some of the KORUS provisions may provide an indication of trends for U.S. objectives and issues in trade in services in current services trade negotiations.

The United States sought transparency provisions to ensure transparency into the South Korean trading and regulatory systems. Under KORUS, each side agreed to: publish relevant regulations and administrative decisions as well as proposed regulations; allow persons from the other party to make comments and ask questions regarding

⁴⁴ Aaditya Mattoo, Services Trade and Regulatory Cooperation, E15, July 2015, http://e15initiative.org/.

⁴⁵ For more information, See CRS In Focus IF10035, *Introduction to Financial Services: Banking*, by Raj Gnanarajah.

⁴⁶ For more information, see CRS Report RL34330, *The U.S.-South Korea Free Trade Agreement (KORUS FTA): Provisions and Implementation*, coordinated by Brock R. Williams

proposed regulations; notify such persons of administrative proceedings and allow them to make presentations before final administrative action is taken; and allow such persons to request review and appeal of administrative decisions.

For the first time in any trade agreement, KORUS contains in the financial services annex a specific reference to data transfer, enabling U.S. companies to freely transfer customer data into and out of a partner country. Data transfer has become a significant U.S. objective in current trade agreement negotiations as globalization has fragmented business operations across borders and multinational firms want to be able to maintain central locations for data storage and avoid having to locate servers in multiple locations. In doing so, the multinational companies confront some governments' privacy concerns and localization requirements.

The role of state-owned enterprises (SOEs) in services trade is another U.S. trade policy issue addressed in KORUS, making it a possible model for other U.S. FTAs.⁴⁷ Under KORUS, South Korea agreed that those entities will be subject to an independent state regulator as opposed to being self-regulated.

In telecommunications services, South Korea agreed to reduce government restrictions on foreign ownership of South Korean telecommunications companies.

The United States sought greater reciprocity and market openness in the treatment of professional services. The United States and South Korea agreed to form a professional services working group to develop methods to recognize mutual standards and criteria for the licensing of professional service providers.

Legal services represent one area where there have been implementation challenges. While specific commitments were made to open up the legal services market, U.S. firms have voiced concern about recent pending legislation that could limit the benefits expected under KORUS. In addition to its KORUS commitments, Korea has also committed to opening up its legal services market to foreign law firms in its free trade agreements with the EU, the UK, Australia, and Canada.

Services in the Current Trade Promotion Authority

The Trade Promotion Authority (TPA) legislation signed into law on June 29th, 2015, ⁴⁸ contained specific provisions establishing U.S. trade negotiating objectives on services trade (P.L. 114-26). The text broadly states that "[t]he principal negotiating objective of the United States regarding trade in services is to expand competitive market opportunities for the United States." Congress also specifically pointed to the utilization of global value chains and supported pursuing the objectives of reducing or eliminating trade barriers through "all means, including through a plurilateral agreement" with partners able to meet high standards.

Congress provided objectives specific to "digital trade in goods and services and cross-border data flows," instructing the President to ensure that cross-border data flows and electronically delivered goods and services have the same level of coverage and protection as those in physical form, and are not impeded by regulation, excepting for legitimate objectives. Congress recognized the challenges presented by localization regulations, and sought to ensure that trade agreements eliminate and prevent measures requiring the locating of "facilities, intellectual property, or other assets in a country."

Ongoing services negotiations in TiSA, TPP, and T-TIP (discussed below) are taking place under the current TPA. If these agreements are concluded, Congress may review each against the negotiation objectives set in TPA if and when it considers legislation necessary to implement the agreements.

⁴⁷ State-owned enterprises (SOEs) are businesses that are directly or indirectly controlled by the government. U.S. SOEs include the U.S. postal system.

⁴⁸ For more information on TPA, see CRS In Focus IF10038, *Trade Promotion Authority (TPA)*, by Ian F. Fergusson and CRS Report RL33743, *Trade Promotion Authority (TPA) and the Role of Congress in Trade Policy*, by Ian F. Fergusson.

The Proposed Trade in Services Agreement (TiSA)

Largely because of the slow progress in the Doha Round of negotiations in the WTO, a group of 23 WTO members—including the United States—are engaged in discussions on a possible sector-specific, plurilateral agreement to liberalize trade in services among them. ⁴⁹ The group accounts for around 70% of world trade in services. ⁵⁰ Negotiations on a proposed Trade in Services Agreement (TiSA) were launched in April 2013. The United States and Australia have been at the forefront of the TiSA negotiations, with other WTO members, including some developing countries, becoming increasingly active as the discussions progress.

While not directly linked currently to the WTO, TiSA participants are taking as their guide the "Elements of Political Guidance" issued at the end of the 8th WTO ministerial in December 2011. It stipulated that members could pursue negotiations outside of the single undertaking in order to accomplish the objectives of the Doha Round.⁵¹

For proponents of services trade liberalization, the plurilateral approach offers some advantages:

- progress in the services negotiations would no longer be tied to progress in other negotiations as has been in the case under the "single-undertaking" rule in the Doha Round;
- participating members include those countries that account for the majority of global services trade;
- since negotiations are confined to countries willing to negotiate, prospects for a successful conclusion may be enhanced;
- coverage of the agreement can be expanded as countries accede to its provisions; and
- negotiating members are likely to be more willing to commit to reducing barriers to trade and services beyond the limited commitments under the GATS and the offers made during the Doha Round.

However, critics highlight possible drawbacks to the approach:

- TiSA participants do not as a group currently include some of the economically significant emerging economies, such as Brazil, India, and China, which present larger potential market opportunities for services but also impose significant impediments to trade and investment in services;
- breaking from the single-undertaking framework could undermine the opportunity for concessions in other areas, including agriculture and manufactured goods, that result from the "give-and-take" of broader negotiations; and

⁴⁹ The participating members are: Australia; Canada; Chile; Taiwan (Chinese Taipei); Colombia; Costa Rica; the EU; Hong Kong; Iceland; Israel; Japan; Korea; Liechtenstein; Mauritius, Mexico; New Zealand; Norway; Pakistan; Panama; Peru; Switzerland; the United States; and Turkey. Uruguay and Paraguay had been participants but recently withdrew from negotiations. Contrary to the WTO MFN principle, a plurilateral agreement applies only to those countries that have signed it. The WTO has allowed such exceptions to MFN, such as the WTO Government Procurement Agreement.

⁵⁰ Swiss National Center for Competence in Research: A Plurilateral Agenda for Services?: Assessing the Case for a Trade in Services Agreement, Working Paper No. 2013/29, May 2013, p. 10.

⁵¹ Directorate-General for External Policies, *Policy Briefing The Plurilateral Agreement on Services: at the starting gate*, European Parliament, DG EXPO/B/PolDep/Note/2013_57, February 2013.

• a plurilateral services pact might diminish the credibility of the multilateral trade negotiation framework at a time its credibility has already been weakened by the stalled Doha Round.

The participants agreed to a framework of five basic objectives on which the negotiations are to be conducted.⁵² The agreement should:

- (1) be compatible with the GATS to attract broad participation and possibly be brought within the WTO framework in the future;
- (2) be comprehensive in scope, with no exclusions of any sector or mode of supply;
- (3) include commitments that correspond as closely as possible to applied practices and provide opportunities for improved market access;
- (4) include new and enhanced disciplines to be developed on the basis of proposals brought forward by participants during the negotiations; and
- (5) be open to new participants who share the objectives but also should take into account the development objectives of least developed countries (LDCs).

Participants needed to decide whether to schedule trade liberalization commitments according to a negative list or a positive list. As noted earlier, under a negative list, the FTA provisions apply to all categories and subcategories of services in all modes of delivery, unless a party to the agreement has listed a service or mode of delivery as an exception. In contrast, under a positive list, each party must specifically opt in for a service to be covered. The United States typically prefers the more comprehensive and flexible negative list approach. Because of disagreements within the group, and to be compatible with GATS, TiSA negotiating parties decided to use a "hybrid" approach: market access obligations are being negotiated under a positive list, while national treatment obligations are being negotiated under a negative list.⁵³

Another issue was the application of the TiSA commitments to nonparticipants. The participants agreed to conduct the negotiations on a non-MFN basis, that is, the benefits of the commitments made by the participants in the TiSA would apply to only those countries that have signed on to the agreement, thereby avoiding "free-riders." This exception to the general WTO MFN principle is consistent with Article V of the GATS, which allows WTO members to form preferential agreements to liberalize trade in services as long as the agreement has substantial service sectoral coverage and provides for the absence or elimination of substantially all discrimination between or among the parties.

Also being debated is whether or not each TiSA participant would be required to automatically extend to all TiSA participants the same benefits that it grants to other countries in future bilateral or regional free trade deals it enters. The United States supports this "MFN-forward" approach for future trade agreements while others, including the EU, oppose it.⁵⁴

Many members of the U.S. business community, especially service providers and related industries, strongly support the formation of TiSA. They view the agreement as an opportunity to strengthen rules and achieve greater market access on trade in services beyond what are contained in the GATS—which are largely considered to be weak.

-

⁵² Daniel Pruzin, "EU Commission to Seek Negotiating Mandate," *International Trade Daily*, February 19, 2013.

⁵³ Inside U.S. Trade, "USTR Says It Will Seek To Cover New Services In Plurilateral Agreement,", January 17, 2013.

⁵⁴ Inside U.S. Trade, "Leaked TISA Core Text Shows 'MFN Forward' Fight Still Dragging On," July 9, 2015.

In their comments, TiSA advocates stated their overall goals:⁵⁵

- strive for a comprehensive agreement that covers all services sectors and all modes of delivery;
- ensure uninhibited cross-border data flows and eschew data storage localization requirements;
- use the negative list approach to commitments and strive for flexibility to allow for coverage of new technologies as they emerge;
- ensure market access for "suites" of clusters of services that tend to operate in tandem in an increasingly digitally-based market place, for example financial, retail, communications, transportation, and computer-related services;
- provide for accession of new participants;
- eliminate equity ceilings on foreign investment in service providers;
- prohibit performance requirements, such as local sourcing and local content requirements;
- ensure that state-owned enterprises (SOEs) and state-supported enterprises (SSEs), such as national postal companies, that provide commercial services, are not accorded preferential treatment over domestic and foreign privately-owned and operated service providers in terms of regulations, subsidies, and other means;
- limit prudential carve-outs to those that are necessary to maintain the integrity of the financial sector and avoid their use as disguised protectionism;
- allow service providers to choose the legal form (subsidiary, branch, etc.) for doing business;
- provide for transparency in development and implementation of regulations;
- avoid standards that unnecessarily distort trade; and
- establish a dispute settlement mechanism.

Some opponents of trade in services liberalization, such as labor unions and some civil society groups, argue that, rather than employing TiSA as a means to expand on the GATS, it should be used to reverse what they consider to be infringements of GATS provisions on the authority of national, state, and local governments to regulate services. Therefore, they argue that a proposed TiSA should:⁵⁶

- use the positive list approach to scheduling commitments to ensure that sensitive services, such as those traditionally provided by government-supported entities (water and energy), are not subject to foreign competition;
- include a comprehensive "carve-out" for publically-provided services such as defense:

⁵⁵ These examples were largely taken from submissions by the National Foreign Trade Council, Inc., February 26, 2013, and the Coalition of Services Industries. For the complete set of submissions, see http://www.regulations.gov/#!docketBrowser;rpp=25;po=0;dct=PS;D=USTR-2013-0001.

⁵⁶ These points were taken largely from submissions by Public Citizens, Inc. and the AFL-CIO.

- exclude an "investor-state" dispute settlement mechanism⁵⁷ that would undermine the ability of states to impose and maintain regulations on services;
- include a stronger prudential measures exception to ensure that governments can preserve the integrity of domestic financial systems; and
- exclude Mode 4 measures, which should remain under federal statutes pertaining to immigration policies.

As of October 2015, 14 rounds of TiSA negotiations and intercessional meetings have taken place in an effort to make further progress. The next round of TiSA negotiations is set for October 2015. The agreement, while still under negotiation, would likely include a core text as well as sections on transparency, movement of natural persons, domestic regulation, and government procurement. The current text is said to contain sectoral annexes for air transport, competitive delivery, e-commerce, maritime transport, telecommunications, and financial services. As many of these topics and sectors may be sensitive or controversial among and within some of the negotiating parties, the final structure of and sectors included in TiSA are not yet decided.

The e-commerce annex reportedly covers cross-border data flows, consumer online protection, interoperability, and international regulatory cooperation, among other provisions. The United States reportedly advocates applying some of the disciplines, such as localization and cross-border data flows, to the entire agreement by placing these in the core text, not solely in the e-commerce annex.

For professional services, current negotiations do not include explicit mutual recognition agreements but rather discussion aims to facilitate interested parties in recognizing foreign professionals and expediting their licensing.

One issue that has emerged is China's interest in joining the TiSA negotiations. While the issue is still pending, it has generated differences among the participants. Reportedly, the United States has expressed concerns about China's readiness to undertake the commitments that TiSA would require, given China's limited implementation of other agreements to date; the EU has argued for China's participation sooner. The United States and a subset of the other participants are currently reviewing China's level of compliance with and implementation of other trade agreements. To date, no other "BRICS" member has explicitly expressed interest in joining TiSA. However, the agreement overall is reportedly being structured so that it can be "multi-lateralized" in the future and incorporated into the GATS and made applicable to all WTO members. The chances or timeline of such an event are uncertain as the TiSA itself remains under negotiation.

TiSA is arguably a significant focal point of trade policy on services for the United States and other major trade powers. If successful, it could form the basis of multilateral rules on trade in services for the 21st century. However, the United States is engaged in two other sets of negotiations—the Trans-Pacific Partnership (TPP) and the Transatlantic Trade and Investment

⁵⁷ Through investor-state dispute settlement, an investor can submit an investment dispute with the host country's government to binding, impartial international arbitration.

⁵⁸ *Inside U.S. Trade*, "Despite 'TISA-Plus' Aims, EU's E-Commerce Proposal For T-TIP Falls Short", August 13, 2015.

⁵⁹ Ibid.

⁶⁰ BRICS refers to the five major emerging national economies: Brazil, Russia, India, China and South Africa.

⁶¹ Inside U.S. Trade, "Leaked TISA Core Text Shows 'MFN Forward' Fight Still Dragging On," July 9, 2015.

Partnership (T-TIP)—in which trade in services is playing an important role and where U.S. objectives could complement as well as overlap with U.S. objectives in the TiSA.

The Proposed Trans Pacific Partnership (TPP)

The negotiating countries—Australia, Brunei, Canada, Chile, Japan, Malaysia, Mexico, New Zealand, Peru, Singapore, the United States, and Vietnam—envision the proposed TPP to be a comprehensive, high-standard agreement. U.S. trade with TPP countries was more than \$273 billion in services in 2013.

The agreement is said to be structured similarly to KORUS and would include not only standard provisions to reduce or eliminate barriers to trade and investment, but also would include provisions to address cross-cutting issues that are coming to define the 21st century trade agenda—regulatory coherence, supply chains, e-commerce/digital trade, competition and state-owned enterprises, and the role of small- and medium-sized enterprises. Although the negotiations are concluded, the final texts of the agreement are still unavailable publicly. However, the negotiating partners announced a framework for the agreement at the sidelines of the Asia-Pacific Economic Cooperation Ministerial in Honolulu, in November 8-13, 2011. The proposed structure of the TPP regarding services is similar to the template the United States has used in its previous FTAs: separate sections on cross-border services, financial services, telecommunications, e-commerce, and foreign investment, as well as temporary entry for business persons. TPP would also use the full negative list approach for both market access and national treatment. Despite the use of a negative list, some groups have expressed concern that TPP parties may include extensive lists of nonconforming (i.e., exceptions) measures as policy or sector carve-outs.

Provisions on electronic transactions relating to financial services are said to be included in the financial services chapter rather than the e-commerce chapter of the agreement. This could be significant as some industry representatives have suggested the proposed provisions on cross border data flows in the financial services chapter may be less robust than those included in the e-commerce chapter. Eight of the 12 TPP partners—Australia, Canada, Chile, Japan, Mexico, New Zealand, Peru, and the United States—are also negotiating TiSA.

The Proposed Transatlantic Trade and Investment Partnership (T-TIP)

Given the importance of services in the U.S. and EU economic relationship, the proposed T-TIP is expected include provisions to address barriers in transatlantic trade in services. The general structure of the T-TIP agreement, including its services component, remains unclear at this relatively early stage in the negotiations. One source of debate in the T-TIP negotiations is the treatment of financial services. The United States has advocated including market access for financial services in T-TIP. However, the United States is currently opposed to discussing financial regulation, unlike the EU which seeks to include both financial services market access and regulatory cooperation in T-TIP, viewing the two as connected. According to some observers, U.S. opposition is due to concern over the potential impact to ongoing implementation of financial services regulation under the Wall Street Reform and Consumer Protection Act (frequently referred to as Dodd-Frank, P.L. 111-203). The United States is said to prefer handling

⁶² For more information on the TPP, see CRS Report R42694, *The Trans-Pacific Partnership (TPP) Negotiations and Issues for Congress*, coordinated by Ian F. Fergusson.

⁶³ A letter published from USTR to Mr. James Love under the Freedom of Information Act (FOIA) contained the list of chapter names of the TPP as of September 10, 2015.

regulatory cooperation through ongoing bilateral dialogues with the EU or through multilateral fora such as the G-20.⁶⁴

Both U.S. and EU negotiators have stated that their services offers under T-TIP go beyond the commitments being discussed in TiSA ("TiSA-plus"). ⁶⁵ Though the U.S. proposal is not public, the services provisions in KORUS are a likely starting point (see text box on KORUS FTA). According to the U.S. Trade Representative, the United States seeks to "obtain improved market access in the EU on a comprehensive basis" and also "reinforce transparency, impartiality, and due process," ⁶⁶ While the United States used a negative list approach in its FTA with South Korea, the EU used a positive list approach with the FTA it signed with South Korea which went into effect in 2010, which may lead T-TIP negotiators to adopt a hybrid approach similar to that being employed in TiSA negotiations. ⁶⁷

With the 10th round of T-TIP negotiation, held in July 2015, the EU published its initial textual proposal on services, investment, and e-commerce.⁶⁸ The proposal is based on a positive list of commitments so that sectors not specified would not be covered by the agreement; the EU offer did cover computer and telecommunications services, international maritime and air transport, postal and courier services, as well as business and professional services. Given the disagreement on including financial services regulatory cooperation, the EU proposal currently excludes financial services completely, with the EU reserving the right to put forward an offer at a later time in the negotiation process.⁶⁹ In addition to "carving out" public services, such as public health, education, social services, and water, the EU's proposal excludes audiovisual services under a "cultural exception," conforming to the limitations included in its original mandate to negotiate the T-TIP passed by the European Commission.⁷¹

Unlike in TiSA, the EU proposal addresses worker mobility with a draft framework for mutual recognition of professional qualifications. Just as a mutual recognition agreement would cover the licensing requirements of all 50 states, it would cover those of all EU member states regardless of diversity amongst the member states' own regulations.

While electronic commerce is included in the EU proposal, it specifically excludes data flows and online consumer protection. U.S.-EU cross-border data flows are the highest in the world and, in

⁶⁴ For more information on T-TIP, see CRS Report R43387, *Transatlantic Trade and Investment Partnership (T-TIP) Negotiations*, by Shayerah Ilias Akhtar, Vivian C. Jones, and Renée Johnson, and CRS In Focus IF10120, *Transatlantic Trade and Investment Partnership (T-TIP)*, by Shayerah Ilias Akhtar and Vivian C. Jones

⁶⁵ Inside U.S. Trade, U.S., EU Negotiators Say Services Offers Are 'TISA-Plus,' Light On Details, July 16, 2015.

⁶⁶ See USTR website: https://ustr.gov/trade-agreements/free-trade-agreements/transatlantic-trade-and-investment-partnership-t-tip/t-tip-4.

⁶⁷ For more information on KOREU, see CRS Report R41534, *The EU-South Korea Free Trade Agreement and Its Implications for the United States*, by William H. Cooper et al.

⁶⁸ According to the European Commission, textual proposals are the EU's "initial proposals for legal texts on topics in T-TIP. They are tabled for discussion with the US in negotiating rounds. The actual text in the final agreement will be a result of negotiations between the EU and US." See http://trade.ec.europa.eu/doclib/press/index.cfm?id=1230.

⁶⁹ EU, Transatlantic Trade and Investment Partnership Trade in Services, Investment and E-commerce, and Reading guide Publication of the EU proposal on services, investment and e-commerce for the Transatlantic Trade and Investment Partnership, July 31, 2015.

⁷⁰ The exemption of audio-visual services is in accordance with the UNESCO *Convention on the Protection and Promotion of the Diversity of Cultural Expressions. Paris, 20 October 2005.* EU Member States as well as many developed and developing countries with whom the United States is currently negotiating trade agreements are members of the Convention; the United States is not a member.

⁷¹ For more information on T-TIP negotiations see CRS Report R43387, *Transatlantic Trade and Investment Partnership (T-TIP) Negotiations*, by Shayerah Ilias Akhtar, Vivian C. Jones, and Renée Johnson.

2012, U.S. exports of digitally deliverable services to the EU were \$140.6 billion while imports were \$86.3 billion.⁷² The absence of these sensitive areas from the EU proposal has disappointed some in the U.S. business community.⁷³ The EU's current efforts to update its own Data Protection Directive, passed in 1995, while not specifically tied to T-TIP, have raised concerns among some U.S. technologies companies and would likely impact what the EU would be willing to agree to under T-TIP.⁷⁴ The recently-completed US-EU "Umbrella Agreement" could help facilitate further discussions in T-TIP on data protection; the agreement creates a high-level data protection framework for U.S.-EU law enforcement cooperation.⁷⁵

Outlook

To date, the record on liberalization of trade in services through reciprocal trade agreements is mixed. The 161 members of the WTO negotiated and have maintained a basic set of multilateral rules in the form of the GATS. However, the GATS is largely viewed as limited in scope, and predating significant technological developments over the past two decades, and in need of expansion if it is to be an effective instrument of trade liberalization. The efforts of the WTO members to expand on these rules have stalled, with little prospect of success at least in the foreseeable future. The lack of progress in the WTO Doha Round negotiations due to the complexity of the issues and parties involved has led to the rise of sector-specific plurilateral agreements as an alternative path forward. In negotiating TiSA, the United States is pursuing a services-specific plurilateral agreement that includes the 28-member EU and Japan—two of the most important U.S. trade partners—plus other participating countries.

The United States has made services trade liberalization and rules-setting an important component of the FTAs it has negotiated over the past two decades. While these agreements have gone beyond the GATS in terms of coverage, they apply to a limited number of countries, accounting for small shares of U.S. trade in services.

Issues for Congress

The outlook for the ongoing negotiations remains uncertain, as participants in each negotiation deal with difficult and complex issues. Potential policy issues for Congress and negotiators to address include the following:

• Could the pursuit of regional and plurilateral agreements undermine the pursuit of broader multilateral rules in the GATS or will it encourage future multilateral action? Will the United States be able to set common rules across sufficient bilateral and plurilateral agreements to cover services trade across its major partners without major discrepancies? Is it likely that TiSA would be completed and incorporated into the GATS, and could help revive talks under the Doha Round?

-

⁷² Joshua P. Meltzer, *The Importance of the Internet and Transatlantic Data Flows for the U.S. and EU Trade and Investment*, Brookings, 2014, p. 1.

⁷³ Inside U.S. Trade, Despite 'TISA-Plus' Aims, EU's E-Commerce Proposal For T-TIP Falls Short, August 13, 2015.

⁷⁴ For more information on T-TIP, see CRS Report R43387, *Transatlantic Trade and Investment Partnership (T-TIP) Negotiations*, by Shayerah Ilias Akhtar, Vivian C. Jones, and Renée Johnson.

⁷⁵ European Commission, "Questions and Answers on the EU-US data protection "Umbrella," press release, September 8, 2015, http://insidetrade.com/sites/insidetrade.com/files/documents/sep2015/wto2015_2656a.pdf.

- To what extent are current U.S. negotiations on trade in services through TiSA, TPP, and T-TIP consistent with U.S. trade negotiating objectives on services as defined in the TPA legislation? What are the prospects for concluding each of these trade agreements with comprehensive and high-standard commitments on services? How could the conclusion of one agreement impact negotiations in the others? What impact would these proposed agreements have on the U.S. economy and various stakeholders?
- Should participants in regional and plurilateral agreements encourage other countries, such as the emerging economies with large, fast-growing services markets and industries—Brazil, China, and India—to join? Would their presence dilute the negotiations' current level of ambition? Would separate bilateral agreements with distinct commitments better meet U.S. interests? Should the United States consider joining ongoing negotiations of other regional or free trade agreements to which the United States is not a member (e.g., the Regional Comprehensive Economic Partnership [RCEP] being negotiated between the members of Association of Southeast Asian Nations [ASEAN] and its free trade agreement partners, including China)?
- Advancements in information technology expand the number and types of services that can be traded and help to create new types of services. Is it possible to develop a trade arrangement that is clear enough to be effective and flexible enough to take into account rapid changes in the services sector?
- The United States has negotiated a number of FTAs with substantial services components. Can, or should, Congress direct USTR to use these FTAs to build a model services agreement that identifies U.S. interests across services?
- How should policymakers balance the responsibility of sovereign governments to regulate services to ensure the safety and privacy of their citizens against the objective of expanding markets in order to increase economic efficiency?
- Available data measure only a limited set of sectors and countries across the
 various modes of international trade in services. To the degree that data help to
 determine policies, should Congress consider requiring the executive branch to
 collect more complete data where possible?
- Should Congress consider directing the executive branch to pursue regulatory cooperation efforts in specific service sectors to lessen the burdens created by varied regulatory regimes and requirements across different markets? Given the role of state regulators, how should federal policy makers involve them in ongoing and future trade negotiations or regulatory cooperation efforts?

Author Contact Information

Rachel F. Fefer Analyst in International Trade and Finance rfefer@crs.loc.gov, 7-1804

Acknowledgments

This report was originally written by William H. Cooper, CRS Specialist in International Trade and Finance.