

Air Quality: EPA's 2013 Changes to the Particulate Matter (PM) Standard

Robert EsworthySpecialist in Environmental Policy

January 7, 2015

Congressional Research Service

7-5700 www.crs.gov R42934

Summary

On January 15, 2013, the Environmental Protection Agency (EPA) published a final rule revising the National Ambient Air Quality Standard (NAAQS) for particulate matter (PM). The revised air quality standards were completed pursuant to the Clean Air Act (CAA) and, in part, in response to a court order and consent agreement. Based on its review of scientific studies available since the agency's previous review in 2006, EPA determined that evidence continued to show associations between particulates in ambient air and numerous significant health problems, including aggravated asthma, chronic bronchitis, nonfatal heart attacks, and premature death. Populations shown to be most at risk include children, older adults, and those with heart and lung disease, and those of lower socioeconomic status. EPA's review of and revisions to the PM NAAQS have generated considerable debate and oversight in Congress.

The January 2013 revisions change the existing (2006) annual health-based ("primary") standard for "fine" particulate matter 2.5 micrometers or less in diameter (or $PM_{2.5}$), lowering the allowable average concentration of $PM_{2.5}$ in the air from the current level of 15 micrograms per cubic meter ($\mu g/m^3$) to a limit of 12 $\mu g/m^3$. The annual $PM_{2.5}$ NAAQS is set so as to address human health effects from chronic exposures to the pollutants. The existing "24-hour primary standard" for $PM_{2.5}$ that was reduced from 65 $\mu g/m^3$ to 35 $\mu g/m^3$ in 2006 was retained, as was the existing standard for larger, but still inhalable, "coarse" particles less than 10 micrometers in diameter, or PM_{10} . As it did in 2006, EPA set "secondary" standards that provide protection against "welfare" (nonhealth) effects, such as ecological effects and material deterioration, identical to the primary standards.

EPA revised the Regulatory Impact Analysis (RIA) accompanying its June 2012 proposed rule in part in response to comments received regarding the agency's cost and benefit estimates. In its December 2012 RIA, EPA estimated that the potential "quantifiable" health benefits (2010 \$) associated with attaining the PM standard would range from \$4.0 billion to \$9.1 billion, and costs (2010 \$) would range from \$53.0 million to \$353.0 million. Some stakeholders and some Members continue to express concerns that cost impacts would be more significant than those estimated by EPA for those areas out of compliance with the new standards.

EPA's revisions to the PM NAAQS do not directly regulate emissions from specific sources, or compel installation of any pollution control equipment or measures, but indirectly could affect operations at industrial facilities and other sources throughout the United States. Revising PM NAAQS starts a process that includes a determination of areas in each state that exceed the standard and must, therefore, reduce pollutant concentrations to achieve it. Following determinations of these "nonattainment" areas based on multiple years of monitoring data and other factors, state and local governments must develop (or revise) State Implementation Plans (SIPs) outlining measures to attain the standard. These include promulgation of new regulations by states, and the issuance of revised air permits. The process typically takes several years.

As per statutory scheduling requirements, on December 18, 2014, EPA classified 14 areas as "Moderate" nonattainment for the revised 2013 primary *annual* PM_{2.5} standard. The areas include 38 counties or portions of counties in six states—California, Idaho, Indiana, Kentucky, Ohio, and Pennsylvania. EPA also deferred the designation period for 11 other areas by up to one year, and designated all other areas as "unclassifiable" or as "unclassifiable/attainment." CAA section 188(c) requires Moderate areas to achieve attainment as expeditiously as practicable, but no later than six years after the effective date of final area designation.

Contents

Introduction	1
Background	4
EPA's January 2013 Final Changes to the PM NAAQS	6
Comparison of the January 2013 Revised PM _{2.5} Standards with Previous Promulgated and Proposed Alternative PM Standards	8
Review Process Leading Up to the January 2013 Revised PM NAAQS	9
Implementing the Revised PM _{2.5} NAAQS	12
Nonattainment Area Designation Process	
January 2013 Final Revised PM _{2.5} Annual NAAQS: Area Designations State Implementation Plans (SIPs) National Regulations	17
Potential Impacts of More Stringent PM Standards	
Reaction to the Revised PM NAAQS	22
Congressional Activity	
Conclusions	25
NAAQS Compared to Their Final Designations for 2006 and 1997 PM _{2.5} NAAQS	
Tables	
Table 1. Promulgated, Proposed, and Alternative PM _{2.5} Primary (Health) National Ambient Air Quality Standards (NAAQS)	9
Table 2. EPA's Estimated Total Monetized Benefits, Costs, and Net Benefits of Attaining Alternative PM _{2.5} NAAQS as in 2020 for the January 2013 Final Rule	21
Table A-1. Milestone Chronology for Actions Subsequent to the January 2013 Final Revisions to the PM NAAQS	27
Table B-1. Chronological Listing of EPA Workshops, and Technical and Policy Documents in Support of the 2013 Revised PM NAAQS	28
Table B-2. Chronological Listing of CASAC Reviews and Consultations	30
Table C-1. Nonattainment Areas for the January 2013 24-Hour PM _{2.5} NAAQS as Estimated Using 2009-2011 Data, Final Designations 2006 24-Hour PM _{2.5} NAAQS October 8, 2009, and Final Designations for the 1997 PM _{2.5} NAAQS Annual	33

Appendixes

Appendix A. Chronological Summary of Key Milestones Subsequent to the January 2013 PM NAAQS Final Rule	27
Appendix B. Supporting EPA Scientific and Policy Documents, and CASAC Review	28
Appendix C. Comparison of Potential Nonattainment Areas for the January 2013 Final Revised PM _{2.5} Annual Standard with the Final Designations for the 2006 and 1997 PM _{2.5} NAAQS	31
Contacts	
Author Contact Information.	45

Introduction

On January 15, 2013, the Environmental Protection Agency (EPA) published a final rule in the *Federal Register* to strengthen the National Ambient Air Quality Standard (NAAQS) for particulate matter (PM). The standards, set pursuant to the Clean Air Act (CAA), address potential health effects (including chronic respiratory disease and premature mortality) associated with short- and long-term exposure to particulate matter. The CAA, enacted in 1970 and amended in 1990, requires EPA to set minimum NAAQS standards for pollutants anticipated to endanger public health and welfare, and where their presence in ambient air results from numerous and diverse mobile or stationary sources. EPA has identified six "criteria air pollutants" under this authority: ozone ("smog"), particulate material ("soot"), sulfur dioxides, nitrogen oxides, carbon monoxide, and lead. The law also requires EPA to evaluate each NAAQS every five years to determine whether it is adequately protective of human health and the environment, based on the most recent science.

The EPA Administrator signed the final PM NAAQS rule on December 14, 2012. EPA's most recent review and process generated controversy and national debate among a variety of stakeholders including industry groups, health and environmental advocacy groups, and states, as well as oversight in Congress. EPA reportedly received and considered more than 230,000 written comments in determining the final PM standard. Similar controversy and debate transpired during the previous changes leading up to the PM NAAQS promulgated October 2006, and those established in 1997.

As published, January 2013 final PM NAAQS rule was the culmination of EPA's statutorily required review of the NAAQS under the CAA based on studies available through mid-2009 and recommendations of EPA staff and a scientific advisory panel (Clean Air Scientific Advisory Committee, or CASAC)⁶ established by the CAA.⁷ The agency initiated the statutorily required

1

¹ U.S. Environmental Protection Agency, "National Ambient Air Quality Standards for Particulate Matter; Final Rule," 78 *Federal Register* 3086, January 15, 2013; http://www.gpo.gov/fdsys/pkg/FR-2013-01-15/pdf/2012-30946.pdf. The final rule and supporting documents are available on EPA's website *Particulate Matter (PM): Regulatory Actions*, http://www.epa.gov/pm/actions.html.

² Sections 108-109 of the Clean Air Act (CAA) govern the establishment, review, and revisions of the NAAQS (42 U.S.C. 7408 and 7409).

³ Section 109(d)(1)) of the CAA.

⁴ The date completion of the rule was per a June 6, 2012, order issued by the U.S. Court of Appeals for the District of Columbia Circuit in response to petitions filed by advocacy groups and 11 states, *American Lung Ass'n v. EPA*, D.D.C., No. 1:12-cv-243, order issued June 6, 2012, and as agreed to in a September 4, 2012, consent decree, *American Lung Ass'n v. EPA*, D.D.C., No. 1:12-cv-243, order signed September 4, 2012. See also U.S. EPA, "Proposed Consent Decree," 77 *Federal Register* 38060, June 26, 2012, http://www.gpo.gov/fdsys/search/pagedetails.action?granuleId= 2012-15603&packageId=FR-2012-06-26&acCode=FR, and *American Lung Ass'n v. EPA*, D.D.C., No. 1:12-cv-243, joint motion filed June 5, 2012.

⁵ EPA published a proposed rule on June 29, 2012, which started a nine-week public comment period that ran through August 31, 2012, U.S. EPA, National Ambient Air Quality Standards for Particulate Matter, Proposed Rule, 77 Federal Register 38889-39055, June 29, 2012. The proposal and supporting documents are available on EPA's website Particulate Matter (PM): Regulatory Actions, http://www.epa.gov/pm/actions.html. EPA also held two public hearings for the proposal on July 17, 2012, in Philadelphia, PA, and July 19, 2012, in Sacramento, CA, U.S. EPA, Public Hearings for Proposed Rules—National Ambient Air Quality Standards for Particulate Matter, 77 Federal Register 39205, July 2, 2012.

⁶ For information regarding the CASAC PM review panel and its activities and reports, see http://yosemite.epa.gov/sab/sabpeople.nsf/WebCommittees/CASAC.

periodic review not long after the 2006 promulgation of the PM NAAQS.⁸ EPA staff reassessed scientific studies considered in setting the 2006 PM NAAQS revisions, reviewed and analyzed extensive subsequent research, and considered public comments and recommendations of the CASAC. EPA has already initiated the next five-year review of the PM NAAQS.⁹

Based on the scientific evidence and comments considered, EPA Administrator Lisa P. Jackson signed the final rule that would change the current standard primarily by lowering the annual health-based ("primary") standard for fine particles smaller than 2.5 microns (PM_{2.5}). In the final rule, the "secondary" standards that provide protection against "welfare" (nonhealth) effects, such as ecological effects and material deterioration, are identical to the primary standards, the same as in 2006. The final rule relies on the existing secondary 24-hour standard to protect against visibility impairment, and did not adopt a separate standard included among options in the June 2012 proposal. Also, as proposed, ¹⁰ the final rule did not modify the standards for inhalable "coarse" particles larger than 2.5 but smaller than 10 microns (PM₁₀). Some stakeholders in the agricultural community and some Members maintained a particular interest in EPA's consideration of the PM₁₀ standards and potential impacts that revising the NAAQS may impose on the agricultural operations. ¹¹

In its Regulatory Impact Analysis (RIA) accompanying the final rule assessing the costs and benefits of proposed revisions to the PM NAAQS, EPA estimated that tightening the PM_{2.5} annual standard would add further health benefits beyond those anticipated with the promulgation of the 2006 PM NAAQS. ¹² Others have suggested that potential health benefits of tightening the PM NAAQS might be higher than EPA's estimates. ¹³ On the other hand, tighter standards could impose additional compliance requirements on communities, states, industry, and others, at what some stakeholders and Members contend will be a substantial economic cost. EPA expects that requirements and emission reductions associated with existing and recently promulgated federal regulations under the CAA will allay impacts of complying with the revised PM standards, and anticipates that virtually all counties will meet the standards as promulgated in 2020.

(...continued)

⁷ Section 109(d)(2) of the Clean Air Act.

⁸ The current review was initiated with EPA's June 2007 general call for information, U.S. EPA, "Integrated Science Assessment for Particulate Matter: Call for Information," 72 Federal Register 35462, June 28, 2007. See also EPA's Policy Assessment for the Review of the Particulate Matter National Ambient Air Quality Standards, pp. 1-10 through 1-12, U.S. EPA Office of Air Quality Planning and Standards, Health and Environmental Impacts Division, EPA 452/R-11-003, April 2011, http://www.epa.gov/ttnnaaqs/standards/pm/data/20110419pmpafinal.pdf.

⁹ U.S. Environmental Protection Agency, "Notice of Workshop and Call for Information on Integrated Science Assessment for Particulate Matter," 79 *Federal Register* 71764, December 3, 2014, http://www.gpo.gov/fdsys/pkg/FR-2014-12-03/pdf/2014-28278.pdf.

¹⁰ See EPA's Fact Sheet, *Overview of EPA's Proposal to Revise the Air Quality Standards for Particle Pollution (Particulate Matter)*, http://www.epa.gov/pm/2012/fsoverview.pdf.

¹¹ See CRS Report R41622, Environmental Regulation and Agriculture, coordinated by Megan Stubbs.

¹² U.S. EPA, Regulatory Impact Analysis for the Final Revisions to the National Ambient Air Quality Standards for Particulate Matter, http://www.epa.gov/pm/2012/finalria.pdf. See also U.S. EPA, Regulatory Impact Analysis for the Proposed Revisions to the National Ambient Air Quality Standards for Particulate Matter, EPA 452/R-12-003, June 2012, http://www.epa.gov/ttn/ecas/regdata/RIAs/PMRIACombinedFile_Bookmarked.pdf. The RIA and supporting documents are available in the public docket, Docket No. EPA-HQ-OAR-2010-0955, http://www.regulations.gov/#!searchResults;rpp=25;po=0;s=EPA-HQ-OAR-2010-0955.

¹³ For an example, see *Health Benefits of Alternative PM*_{2.5} *Standards*, Donald McCubbin, Ph.D., prepared for the American Lung Association, Clean Air Task Force and Earthjustice, July 2011, http://earthjustice.org/sites/default/files/Health-Benefits-Alternative-PM2.5-Standards.pdf.

As per statutory scheduling requirements, on December 18, 2014, EPA classified 14 areas as "Moderate" nonattainment for the revised 2013 primary *annual* PM_{2.5} standard. ¹⁴ The areas include 38 counties or portions of counties in six states—California, Idaho, Indiana, Kentucky, Ohio, and Pennsylvania. EPA also deferred the designation period for 11 other areas (including 2 entire states and all but 3 counties of another) by up to one year, and designated all other areas as "unclassifiable" or as "unclassifiable/attainment." The EPA designations will be effective 90 days after publication in the *Federal Register*. CAA section 188(c) requires Moderate areas achieve attainment as expeditiously as practicable, but no later than six years after the effective date final designation.

Several recent and pending EPA regulations implementing the various pollution control statutes enacted by Congress garnered vigorous oversight during the 112th Congress. ¹⁵ Members expressed concerns in hearings, through bipartisan letters commenting on proposed regulations, and through introduced legislation that would delay, limit, or prevent certain EPA actions. Particular attention was focused on EPA's implementation of the CAA. Because of health and cost implications, NAAQS decisions historically have been the source of significant concern to some in Congress.

The evolution and development of the PM NAAQS, in particular, have been the subject of extensive oversight. During the 112th Congress, some Members expressed concerns in hearings, letters to the Administrator, and proposed legislation in anticipation of potential changes to the PM NAAQS, and the January 2013 final rule is expected to generate further oversight. Some Members¹⁶ and industry stakeholders had urged EPA to delay the final rule, while conversely, others, including some states¹⁷ and various environmental and public health advocacy groups, urged timely completion of a tighter standard. Changes to the NAAQS historically have triggered litigation alleging the standards are too stringent or not stringent enough, and often resulted in delays in implementation.

This CRS report summarizes EPA's January 15, 2013, final and June 2012 proposed changes to the PM NAAQS and includes comparisons with previous (1997 and 2006) promulgated and proposed standards. Key actions leading up to the agency's determination, and potential issues and concerns associated with changing the PM_{2.5} annual standard, are also highlighted.¹⁸

¹⁴ See EPA "Area Designations for the 2012 Annual Fine Particle (PM_{2.5}) Standard: Regulatory Actions" at http://www.epa.gov/pmdesignations/2012standards/regs.htm.

¹⁵ See CRS Report R41561, *EPA Regulations: Too Much, Too Little, or On Track?*, by James E. McCarthy and Claudia Copeland.

¹⁶ See November 21, 2012, letter from 47 Members of the House of Representatives to the U.S. EPA Administrator, http://latta.house.gov/uploadedfiles/2012_11_29_final_pm2_5_letter_signed_w_attchmt.pdf. Also see press release available on Representative Bob Latta's website at http://latta.house.gov/news/documentsingle.aspx?DocumentID= 314585.

¹⁷ See December 6, 2012, letter from nine State Attorneys General to the Acting Administrator of the Office of Information and Regulatory Affairs, the White House Office of Management and Budget, http://www.eenews.net/assets/2012/12/10/document_gw_02.pdf.

¹⁸ For more information regarding issues and implementation of the PM_{2.5} NAAQS promulgated in 2006, see CRS Report RL34762, *The National Ambient Air Quality Standards (NAAQS) for Particulate Matter (PM): EPA's 2006 Revisions and Associated Issues*, by Robert Esworthy, and CRS Report R40096, *2006 National Ambient Air Quality Standards (NAAQS) for Fine Particulate Matter (PM2.5): Designating Nonattainment Areas*, by Robert Esworthy.

Background

Particulate matter is one of six "criteria pollutants" for which EPA has promulgated NAAQS under the CAA.¹⁹ The others are ozone ("smog"), nitrogen oxides (NO_x), ²⁰ sulfur oxides (SO_x , or, specifically, SO_2), carbon monoxide (SO_x), and lead (Pb).

 $PM_{2.5}$ can be emitted directly from vehicles, smokestacks, and fires but can also form in reactions in the atmosphere from gaseous precursors, including sulfur oxides, nitrogen oxides, and volatile organics occurring naturally or as emissions typically associated with gasoline and diesel engine exhaust, and from utility and other industrial processes. PM_{10} (or coarse PM) is an indicator used in the NAAQS to provide protection from slightly larger (in the range of 2.5 to 10 microns or thoracic "coarse" particles), but still inhalable particles that penetrate into the trachea, bronchi, and deep lungs. These particles are often associated with dust from paved and unpaved roads, construction and demolition operations (including mining), and sometimes with certain industrial processes and agriculture operations, as well as biomass burning.

Establishing NAAQS does not directly limit emissions; rather, it represents the EPA Administrator's formal judgment regarding the concentration of a pollutant in ambient air that will protect public health with an "adequate margin of safety." Under Sections 108-109 of the CAA, ²¹ Congress mandated that EPA set national ambient (outdoor) air quality standards for pollutants whose emissions "may reasonably be anticipated to endanger public health (primary standards) or welfare ²² (secondary standards)" and "the presence of which in the ambient air results from numerous or diverse mobile or stationary sources." The process for setting and revising NAAQS consists of the statutory steps incorporated in the CAA over a series of amendments. Several other steps have also been added by EPA, by executive orders, and by subsequent regulatory reform enactments by the Congress.

Section 109(d)(1)) of the CAA requires EPA to review the criteria that serve as the basis for the NAAQS for each covered pollutant every five years, to either reaffirm or modify previously established NAAQS. Prior to the January 2013 revisions, EPA has revised the PM NAAQS three times, in 1987, 1997, and October 2006, to ensure that the standards continue to provide adequate protection for public health and welfare.²³

A February 24, 2009, decision by the U.S. Court of Appeals for the District of Columbia Circuit had remanded elements of EPA's decisions as promulgated in October 2006, in particular the decision not to tighten the primary annual NAAQS for PM_{2.5}, to the agency for further

¹⁹ 42 U.S.C. 7408(a)(1).

²⁰ The NAAOS is for NO₂; nitrogen gases that are ozone precursors are referred to as NO₂.

²¹ 42 U.S.C. 7408(a)(1).

The use of public welfare in the CAA "includes, but is not limited to, effects on soils, water, crops, vegetation, manmade materials, animals, wildlife, weather, visibility, and climate, damage to and deterioration of property, and hazards to transportation, as well as effects on economic values and on personal comfort and well-being, whether caused by transformation, conversion, or combination with other air pollutants" (42 U.S.C. 7602(h)).

²³ Beginning in 1971, regulation and monitoring of particulate matter under the CAA focused primarily on total suspended particles (TSP) and, eventually in 1987, on coarse particles equal to or less than 10 micrometers in diameter (PM₁₀). EPA revised the particulates standards in 1997 to provide separate requirements for fine particulate matter (PM_{2.5}). See EPA's "Particulate Matter (PM) Standards—Table of Historical PM NAAQS" at http://www.epa.gov/ttn/naaqs/standards/pm/s pm history.html.

consideration but did not vacate the revised standard nor set a specific timeline. The decision was in response to petitions filed in the D.C. Circuit by 13 states, industry, agriculture, business, and environmental and public health advocacy groups, challenging certain aspects of EPA's revisions for both $PM_{2.5}$ and PM_{10} . The D.C. Circuit granted the petitions in part with regard to the $PM_{2.5}$ annual standard and the secondary standards for $PM_{2.5}$ and PM_{10} (including visibility impairment), denying other challenges.²⁴

Concerned with delays in EPA's schedule for proposing revisions to the 2006 PM NAAQS, the American Lung Association and the National Parks Conservation Association, and nine states separately filed petitions with the D.C. Circuit in November 2011 urging the court to order EPA's immediate compliance with the February 2009 remand. Subsequently, in February 2012 the two organizations sued EPA in the D.C. Circuit for failing to fulfill their statutory duty to review the October 2006 PM NAAQS within five years, and a coalition of 11 states filed a similar suit with the U.S. District Court Southern District of New York. In response, the D.C. Circuit initially directed EPA to sign a proposed rule concerning its decision regarding revisions to the PM NAAQS by June 7, 2012, and following a motion filed by the agency, amended the deadline to June 14, 2012. As part of a September 4, 2012, consent decree, EPA agreed to finalize revisions to the PM NAAOS by December 14, 2012.

Promulgation of a revised NAAQS, such as the PM NAAQS, initiates a series of statutorily required actions, ultimately culminating in issuance of permits pursuant to state regulations in a State Implementation Plan (SIP). The first step is designation of attainment and nonattainment areas, based on the accumulated results of ambient air monitoring and modeling data. States first propose to designate certain geographic areas (e.g., counties) as either "attainment" or "nonattainment," depending on whether the data indicate the concentrations of pollutants will be below or above the NAAQS. After extensive dialogue with state officials, EPA either approves the proposed attainment and nonattainment areas, or sends back to states proposed revisions. EPA and states generally come to an agreement about the area designations. Following this designation, approved by EPA, states then develop a SIP, which consists essentially of state regulations to be implemented by states that would affect the state emissions inventory, and therefore the expected or modeled concentrations of air pollutants. After approval of the SIP as being adequate to control air pollution and reduce the ambient air pollutant concentrations in designated nonattainment areas, the states then issue permits (new or modified) for facilities whose emissions affect the air in designated nonattainment areas.

-

²⁴ For a more detailed discussion regarding the petitions see section entitled "Petitions Challenging the 2006 PM NAAQS and the D.C. Circuit's February 29, 2009, Decision" in CRS Report RL34762, *The National Ambient Air Quality Standards (NAAQS) for Particulate Matter (PM): EPA's 2006 Revisions and Associated Issues*, by Robert Esworthy.

²⁵ American Lung Ass'n v. EPA, D.D.C., No. 1:12-cv-243, filed February 14, 2012.

²⁶ States of New York, California, Connecticut, Delaware, Maryland, New Mexico, Oregon, Rhode Island, Vermont, and Washington, and Commonwealth of Massachusetts v. EPA, D.S. N.Y., 12 CIV 1064, filed February 10, 2012, http://www.atg.state.vt.us/assets/files/NY%20v%20EPA%20Complaint%20(2-10-12).pdf.

²⁷ See footnote 4.

²⁸ See footnote 5.

EPA's January 2013 Final Changes to the PM NAAQS

EPA's 1997 revisions to the PM NAAQS²⁹ revised the standards focused on particles smaller than 10 microns (PM₁₀ or coarse particles) established in 1987,³⁰ and introduced standards for "fine" particles smaller than 2.5 microns (PM_{2.5}) for the first time. The primary (health protection) PM NAAQS as revised in 2006 include an *annual* and a *daily* (24-hour) limit for PM_{2.5}, but only a daily limit for PM₁₀. To attain the PM_{2.5} annual standard, the three-year average of the weighted annual arithmetic mean PM_{2.5} concentration at each monitor within an area must not exceed the maximum limit set by the agency. The 24-hour standards are a concentration-based percentile form,³¹ indicating the percent of the time that a monitoring station can exceed the standard. For instance, a 98th percentile 24-hour standard indicates that a monitoring station can exceed the standard 2% of the time during the year. For PM_{2.5} and PM₁₀, the secondary NAAQS, which are set at a level "requisite to protect the public welfare," are the same as the primary standards.

In the final rule published by EPA on January 15, 2013, the $PM_{2.5}$ and PM_{10} standards and other implementation changes are as follows:³²

Primary (Public Health) PM Standards

- **PM**_{2.5}: EPA revised the *annual* standard, which currently is 15 micrograms per cubic meter (μg/m³), by setting a new limit of 12 μg/m³ (the proposal included an optional limit of 13 μg/m³ and solicited comment for 11 μg/m³); compliance with the "annual" standard is determined by whether the three-year average of its annual average PM_{2.5} concentration (at each monitoring site in the area) is less than or equal to 12 μg/m³; as proposed, EPA retained the *daily* (24-hour) standard at 35 μg/m³ based on the current three-year average of the 98th percentile of 24-hour PM_{2.5} concentrations as established in 2006.
- **PM**₁₀: As proposed, EPA retained the current *daily* standard of no more than one exceedance of concentrations of 150 μ g/m³ per year on average over three years; there is no current *annual* standard for PM₁₀ (the previous annual maximum concentration standard of 50 μ g/m³ was eliminated by EPA in 2006).³³

Secondary (Welfare) PM Standards

• **PM_{2.5} and PM₁₀:** As proposed, secondary (welfare) NAAQS are the same as the primary standards, the same correlations as the 2006 PM NAAQS, with the exception of visibility impairment associated with PM_{2.5}.

²⁹ 62 Federal Register 38652-38896, July 18, 1997.

³⁰ PM₁₀ NAAQS were promulgated in 1987, 52 Federal Register 24640, July 1, 1987.

³¹ "The "form" of a standard defines the air quality statistic that is to be compared to the level of the standard in determining whether an area attains that standard." *77 Federal Register* 38954, June 29, 2012.

³² See footnote 1.

³³ Based on the findings in the EPA PM criteria document and staff paper, and the CASAC's concurrence, that the studies reviewed do not provide sufficient evidence regarding *long-term* exposure to warrant continuation of an annual standard. See 71 *Federal Register* 2653, *Section III. Rationale for Proposed Decision on Primary PM*₁₀ *Standards*, January 17, 2006.

• **PM**_{2.5} **Visibility Impairment:** The final rule did not add a distinct secondary standard as proposed, defined in terms of a PM_{2.5} visibility index based on speciated³⁴ PM_{2.5} mass concentrations and relative humidity data to calculate light extinction on a deciview (dv) scale³⁵ similar to the current Regional Haze Program.³⁶ Specifically, the proposal would have set a 24-hour averaging time of 30 or 28 deciviews (dv) based on a 90th percentile form over three years. EPA also sought comment on alternative levels (down to 25 dv) and averaging times (e.g., 4 hours). Based on public comment and further analysis of air quality monitoring data, EPA concluded that the current secondary standard would provide visibility protection greater than or equal to 30 dv.³⁷

Implementation Changes

- Monitoring: ³⁸ As proposed, updates several aspects of monitoring regulations including requiring relocating a small number of PM_{2.5} monitors³⁹ to be collocated with measurements of other criteria pollutants (e.g., nitrogen dioxide (NO₂) and carbon monoxide (CO)) near-roadway monitoring so as to ensure these monitors are at one location in each urban area with a population of 1 million or more, and to be phased in starting with the largest areas (2.5 million or more populations) by January 1, 2015, and extended to the remainder of areas by January 1, 2017. Includes the use data from existing Chemical Speciation Network or the EPA/National Park Service IMPROVE monitoring network to determine whether an area meets the proposed secondary visibility index standard for PM_{2.5}. No changes to PM₁₀ monitoring.
- **Air Quality Index (AQI):** As proposed, updates the AQI (EPA's color-coded tool for informing the public about air quality and associated measures for reducing risks of exposure) for PM_{2.5} by changing the upper end range for "Good" category (an index value of 50) on the overall scale (0 to 500 based on conversion of PM_{2.5} concentrations) to the level of the revised annual PM_{2.5} standard (12 μg/m³). Also as proposed, EPA is setting the 100 value of the index scale ("Moderate") at the level of the current 24-hour PM_{2.5} standard, which is 35 μg/m,³ and the AQI of 150 ("Unhealthy Sensitive Groups") at 55 μg/m³. The

3

³⁴ Includes a measure of PM_{2.5} mass, elements, ions, and carbon species. See EPA's laboratory standard operating procedures (SOPs) for PM_{2.5} chemical speciation at http://www.epa.gov/ttnamti1/specsop.html.

³⁵ "The deciview scale is frequently used in the scientific and regulatory literature on visibility. This metric describes changes in uniform light extinction that can be perceived by a human observer. One deciview represents the minimal perceptible change in visibility to the human eye," 77 Federal Register 39043, June 29, 2012. A "deciview is a yardstick for measuring visibility: the higher the deciview level, the hazier the air appears," U.S. EPA, Fact Sheet: Revised Air Quality Standards for Particle Pollution and Updates to the Air Quality Index (AQI), http://www.epa.gov/pm/2012/decfsstandards.pdf.

³⁶ See U.S. EPA, "EPA's Regional Haze Program," http://www.epa.gov/visibility/program.html.

³⁷ See footnote 35.

³⁸ See EPA Fact Sheet: *EPA's Revised Air Quality Standards for Particle Pollution: Monitoring, Designations and Permitting Requirements*, http://www.epa.gov/pm/2012/decfsimp.pdf. See also EPA Fact Sheet: *EPA's Proposal to Update the Air Quality Standards for Particle Pollution: Monitoring, Designations and Permitting Requirements*, http://www.epa.gov/airquality/particlepollution/2012/fsimp.pdf.

³⁹ EPA indicated that it is not increasing the size of the current PM_{2.5} monitoring network of about 900 monitors, but anticipates that states will be able to relocate roughly 52 existing monitors to meet the near-roadway requirement; see previous footnote.

- current upper ends for the "Hazardous" (500), "Unhealthy" (200) and "Very Unhealthy" (300) AOIs are retained. 40
- **Prevention of Significant Deterioration (PSD):** ⁴¹ EPA revised the PSD permitting program (rules) with respect to the revised PM NAAQS so as not to "unreasonably delay" pending permits and establish a "grandfather" provision for permit applications if: the permitting agency deems an application complete by December 14, 2012; or public notice for a draft permit or preliminary determination has been published (for public comment) no later than the effective date of revised PM NAAQS (60 days after January 15, 2013, publication in the *Federal Register*). This provision would not apply to NAAQS for other criteria pollutants and permits not meeting these criteria would have to demonstrate compliance with the revised standards once they are finalized.

Comparison of the January 2013 Revised PM_{2.5} Standards with Previous Promulgated and Proposed Alternative PM Standards

The final PM_{2.5} daily standard established in 2006 was among the less stringent within the range of alternative levels recommended by EPA staff, and the annual standard is not as stringent as the standard recommended by the CASAC. The decision to retain the annual PM_{2.5} standard was also less than recommended. **Table 1** below shows the January 2013 revised PM_{2.5} annual standard in comparison to the June 2012 proposed options and to the annual and daily standards for 1997 and 2006 promulgated standards, and alternative levels recommended prior to the 2006 final revisions.

⁴⁰ U.S. EPA, Fact Sheet: See EPA Fact Sheet: Revised Air Quality Standards for Particle Pollution and Updates to the Air Quality Index (AQI), http://www.epa.gov/pm/2012/decfsstandards.pdf. See also EPA Fact Sheet: Summary of Proposed Improvements to the Air Quality Standards for Particle Pollution and Updates to the Air Quality Index (AQI), http://www.epa.gov/pm/pdfs/PMNAAQSProposalSTANDARDSAQI61412FINALUPDATED.pdf.

⁴¹ See footnote 38.

Table 1. Promulgated, Proposed, and Alternative PM_{2.5} Primary (Health) National Ambient Air Quality Standards (NAAQS)

PM _{2.5} NAAQS Options	24-hour Primary	Annual Primary
	micrograms per cubic meter = µg/m³	
1997 Promulgated PM NAAQS	65 μg/m³	15 μg/m³
CASAC Recommendation (June 2005)	35-30 μg/m³	14-13 μg/m³
EPA Final "Staff Paper" (Dec. 2005)	35-25 μg/m³	15 μg/m³
	or	
	40-30 μg/m ³	14-12 μg/m³
Dec. 2005 Proposed PM NAAQS Rule	35 μg/m ³	15 μg/m³
2006 Promulgated PM NAAQS	35 μg/m³	15 μg/m³
CASAC Recommendation (August 2010)	35-30 μg/m ³	13-11 μg/m³
EPA Final "Staff Paper" (April 2011)	35-30 μg/m ³	13-11 μg/m³
2012 Proposed Rule (June 2012)	35 μg/m ³	13-12 μg/m³ (EPA also solicited comments for a limit of 11 μg/m³)
January 15, 2013, Final Rule	35 μg/m³	12 μg/m³

Source: Prepared by the Congressional Research Service (CRS) with information from EPA's January 15, 2013, final rule and June 2012 proposal and related technical documents, and the December 2006 promulgated PM NAAQS and supporting technical and policy documents (http://www.epa.gov/air/particles/actions.html).

Note: $PM_{2.5}$ = "fine" particulate matter 2.5 micrometers or less in diameter.

Review Process Leading Up to the January 2013 Revised PM NAAQS

The CAA as enacted includes specific requirements for a multistage process to ensure the scientific integrity under which NAAQS are set, laying the groundwork for the Administrator's determination of the standard, and the procedural process for promulgating the standard. ⁴² Primary NAAQS, as described in Section 109(b)(1), were to be "ambient air quality standards the attainment and maintenance of which in the judgment of the Administrator, based on such criteria and allowing an adequate margin of safety, are requisite to protect the public health."

Based on this premise, the CAA specifies the criterion to be used by the Administrator in deciding on the final standard, including preparation of a "criteria document" that summarizes scientific information assessed. The act also requires the establishment and role of an independent advisory committee (CASAC)⁴³ to review EPA's supporting scientific documents, and the timeline for completing specific actions. EPA administratively added the preparation of a "staff paper" that summarizes the criteria document and lays out policy options. This EPA document typically

⁴² For a detailed overview of the NAAQS process see CRS Report 97-722, *Air Quality Standards: The Decisionmaking Process*.

⁴³ For general information regarding the CASAC as well as the CASAC panel for the PM NAAQS review, see *EPA Clean Air Advisory Committee (CASAC)* website http://yosemite.epa.gov/sab/sabpeople.nsf/WebCommittees/CASAC.

serves as the basis for CASAC review and comment. EPA revised certain aspects (not including reinstating the closure letter) of the CASAC review process most recently in May 2009. 44 In addition, Executive Order 12866 requires a Regulatory Impact Analysis (RIA), although the economic impact analysis is essentially only for informational purposes and cannot be directly considered as part of the decision in determining the NAAQS. 45

Beginning June 2007 with its general call for information, ⁴⁶ EPA initiated the current PM NAAQS review, which culminated in assessments of the scientific research and risk analyses, and ultimately the April 2011 publication of the staff's final *Policy Assessment for the Review of the Particulate Matter National Ambient Air Quality Standards (or PM Policy Assessment).* ⁴⁷ The staff paper presented the staff conclusions and recommendations on the elements of the PM standard based on evaluation of the policy implications of the scientific evidence contained in the criteria document and the results of quantitative analyses (e.g., air quality analyses, human health risk assessments, and visibility analyses) of that evidence. **Table B-1** in **Appendix B** provides a chronological listing of EPA's supporting documents leading up to the June 2012 proposed PM NAAOS.

Supplemental to public comments solicited in the *Federal Register*, the CASAC reviewed EPA's drafts and final documents supporting the science and policy behind the Administrator's decisions in the June 2012 PM NAAQS proposal. The CASAC conducted meetings and consultations, and submitted written overviews, providing their views of the validity and completeness of the agency's assessments and findings, and recommending improvements. CASAC's final product, its review of EPA's second external review draft of the "PM Policy Assessment," was completed June 2010.⁴⁸

Table B-2 in **Appendix B** provides a chronological summary of CASAC consultations and reviews of the supporting documents for the June 2012 proposal.

⁴⁴ For EPA's most recent revisions to the CASAC review process, see the May 21, 2009, memorandum from Administrator Lisa P. Jackson to Dr. Jonathan Samet, CASAC Chair, and to Elizabeth Craig, Acting EPA Administrator for Air and Radon, and Lek Kadeli, Acting Administrator for Research and Development, http://yosemite.epa.gov/sab/sabproduct.nsf/WebCASAC/NewNAAQSProcess?OpenDocument.

⁴⁵ The CAA directs the EPA Administrator to protect public health *with an adequate margin of safety*. This language has been interpreted, both by the agency and by the courts, as requiring standards based on a review of the health impacts, without consideration of the costs, technological feasibility, or other nonhealth criteria. Costs and feasibility are generally taken into account in NAAQS implementation (a process that is primarily a state responsibility). With regard to the nonrelevance of cost considerations, see generally Whitman v. American Trucking Associations, 531 U.S. 457, 465-472, 475-76 (2001).

⁴⁶ U.S. EPA, "Integrated Science Assessment for Particulate Matter: Call for Information," 72 *Federal Register* 35462, June 28, 2007.

⁴⁷ U.S. EPA, *Policy Assessment for the Review of the Particulate Matter National Ambient Air Quality Standards*, U.S. EPA Office of Air Quality Planning and Standards, Health and Environmental Impacts Division, EPA 452/R-11-003, April 2011, http://www.epa.gov/ttnnaaqs/standards/pm/data/20110419pmpafinal.pdf.

⁴⁸ Until discontinued by the CASAC Chairman in 2005, CASAC historically had signed off in the form of a "closure letter" *only* when the panel of members was convinced that each document accurately reflected the status of the science. The CASAC closure letter was an indication that the majority of the CASAC panel members had generally reached consensus that the criteria documents and the staff paper provided an adequate scientific basis for regulatory decision making. The discontinuance of the closure letter was the subject of considerable debate, particularly within the science community. See CRS Report RL33807, *Air Quality Standards and Sound Science: What Role for CASAC?*, by James E. McCarthy.

The April 2011 EPA policy assessment ("staff paper") concluded, and the CASAC panel concurred in its final recommendations, that the scientific evidence supported modifying the PM_{2.5} primary standard and considering options for revising the secondary standard for reducing visibility impairment associated with PM. Recognizing certain limitations of the data, the policy assessment included a range of alternatives for consideration by the Administrator for modifying the current PM NAAQS. These recommendations were the core basis for the June 2012 proposal⁴⁹ and the Administrator's final decision to revise the PM NAAQS, taking into account other factors including public comments received in response to the June 2012 proposal.

The EPA staff paper included possible modifications to strengthen certain aspects of the PM₁₀ standard. However, staff and CASAC placed considerable emphasis on continuing uncertainties and lack of sufficient data to initiate relevant quantitative risk assessment to support such modifications to the standard. As presented in the June 2012 *Federal Register* notice, the Administrator provisionally concluded that the growing evidence continued to support the appropriateness of the existing primary 24-hour PM₁₀ standard's protection of short-term health effects, and proposed to retain the existing PM₁₀ standard.⁵⁰

A perennial issue in conducting NAAQS reviews is whether the agency is basing its decisions on those studies that reflect the latest science, and that the scientific basis is rigorous and unbiased. In reviewing thousands of studies, the agency staff ultimately needs to establish a cutoff date, or be faced with the need for a continuous review. The current review was based on studies completed by mid-2009, but in the June 29, 2012, *Federal Register* notice EPA indicated that it

is aware that a number of new scientific studies on the health effects of PM have been published since the mid-2009 cutoff date for inclusion in the Integrated Science Assessment. As in the last PM NAAQS review, the EPA intends to conduct a provisional review and assessment of any significant new studies published since the close of the Integrated Science Assessment, including studies that may be submitted during the public comment period on this proposed rule in order to ensure that, before making a final decision, the Administrator is fully aware of the new science that has developed since 2009. In this provisional assessment, the EPA will examine these new studies in light of the literature evaluated in the Integrated Science Assessment. This provisional assessment and a summary of the key conclusions will be placed in the rulemaking docket.⁵¹

Publication of the proposed PM NAAQS rule in the *Federal Register* on June 29, 2012,⁵² started a nine-week public comment period that ran through August 31, 2012. EPA also held two public hearings for the proposal on July 17, 2012, in Philadelphia, PA, and July 19, 2012, in Sacramento, CA.⁵³ EPA's final determinations for revising the PM NAAQS published on January 15, 2013,

 $^{^{49}}$ See 77 Federal Register 38900-38944, Section III. Rationale for Proposed Decisions on Primary PM $_{2.5}$ Standards, June 29, 2012.

 $^{^{50}}$ See 77 Federal Register 38944-38963, Section IV. Rationale for Proposed Decisions on Primary PM $_{10}$ Standards, June 29, 2012.

⁵¹ See 77 Federal Register 38899, Section II. Background (B) Review of the Air Quality Criteria and Standards for PM (3) Current PM NAAQS Review, June 29, 2012.

⁵² U.S. EPA, National Ambient Air Quality Standards for Particulate Matter, Proposed Rule, 77 Federal Register 38889-39055, June 29, 2012. The proposal as signed by EPA Administrator Lisa P. Jackson on June 14, 2012 and supporting documents are available on EPA's website *Particulate Matter (PM): Regulatory Actions*, http://www.epa.gov/pm/actions.html.

⁵³ U.S. EPA, Public Hearings for Proposed Rules—National Ambient Air Quality Standards for Particulate Matter, 77 Federal Register 39205, July 2, 2012.

were based on information provided in the two public hearings, the more than 230,000 written public comments received, and EPA's consideration of and analysis in response to this information. EPA also revised its Regulatory Impact Analysis (RIA),⁵⁴ in large part in response to comments received.

Implementing the Revised PM_{2.5} NAAQS

Promulgation of NAAQS sets in motion a process under which the states and EPA first identify geographic nonattainment areas, those areas failing to comply with the NAAQS based on monitoring and analysis of relevant air quality data. The CAA is specific with regard to the timelines for determining areas in noncompliance, submission of plans for achieving (or maintaining) compliance, and when noncompliant areas must achieve the established or revised NAAQS.

Typically, within three years of issuance of a NAAQS, states are required to submit "infrastructure" plans demonstrating that they have the basic air quality management components necessary to implement the NAAQS. ⁵⁶ Following states' proposed and EPA's final designations of attainment and nonattainment areas, states (and tribes if they choose to do so) must submit their plans (State Implementation Plans, or SIPs) for how they will achieve and/or maintain attainment of the standards. These often include new or amended state regulations and new or modified permitting requirements.

If new, or revised, SIPs for attainment establish or revise a transportation-related emissions allowance ("budget"), or add or delete transportation control measures, they will trigger "conformity" determinations. Transportation conformity is required by the CAA, Section 176(c) (42 U.S.C. 7506(c)), to prohibit federal funding and approval for highway and transit projects unless they are consistent with ("conform to") the air quality goals established by a SIP, and will not cause new air quality violations, worsen existing violations, or delay timely attainment of the national ambient air quality standards.⁵⁷

Areas designated nonattainment, as well as those designated unclassifiable or unclassifiable/attainment for the NAAQS, are also subject to new source review (NSR) requirements. Enacted as part of the 1977 CAA Amendments and modified in the 1990 CAA Amendments, NSR is designed to ensure that newly constructed facilities, or substantially modified existing facilities, do not result in violation of applicable air quality standards. NSR

⁵⁴ For key components of the revised RIA see "Important Updates and Analytic Differences Between the PM NAAQS Proposal RIA and the Final RIA," Section ES.5 p. ES-23 of the December 2012 RIA, http://www.epa.gov/pm/2012/finalria.pdf

⁵⁵ For a general overview of the NAAQS designations process, see EPA's "Designations" website at http://www.epa.gov/air/urbanair/designations.html.

⁵⁶ Section 110(a)(2) of the Clean Air Act. For a general overview of the NAAQS implementation plans process, see EPA's "State Implementation Plan Overview" website at http://www.epa.gov/air/urbanair/sipstatus/overview.html.

⁵⁷ On March 14, 2012, EPA published a final rule restructuring sections of the conformity rule so that existing requirements apply to new or revised NAAQS and released associated implementation guidance July 2012. (U.S. EPA, Office of Transportation and Air Quality, *Guidance for Transportation Conformity Implementation in Multi-Jurisdictional Nonattainment and Maintenance Areas*, July 2012, http://www.epa.gov/otaq/stateresources/transconf/regs/420b12046.pdf). For transportation conformity regulations see, U.S. EPA "State and Local Transportation Resources: Transportation Conformity" at http://www.epa.gov/otaq/stateresources/transconf/index.htm.

provisions outline permitting requirements both for construction of new major pollution sources and for modifications to existing major pollution sources. The specific NSR requirements for affected sources depend on whether the sources are subject to "Prevention of Significant Deterioration" (PSD) or nonattainment provisions. As discussed earlier (see "EPA's January 2013 Final Changes to the PM NAAQS"), the January 2013 final PM NAAQS includes revisions to the PSD permitting program (rules) with respect to the revised PM NAAQS so as not to "unreasonably delay" pending permits and establish a "grandfather" provision for permit applications if a draft permit or preliminary determination has been issued for public comment by the date the revised PM NAAQS go into effect.

In addition to the CAA requirement for states to submit implementation plans, EPA acts to control NAAQS pollutants through national regulatory programs. These may be in the form of regulations of products and activities that might emit the pollutants (particularly fuels and combustion engines, such as automobiles and trucks) and in the form of emission standards for new stationary sources (e.g., utilities, refineries). Often these national regulations reflect aspects of state rules previously issued by various states. EPA anticipates that recent CAA rules, including rules to reduce pollution from power plants, clean diesel rules for vehicles, and rules to reduce pollution from stationary diesel engines, would help states meet the revised PM NAAQS.

Nonattainment Area Designation Process

The process of designating nonattainment areas is intended as a cooperative federal-state-tribal⁶⁰ process in which states and tribes provide initial designation recommendations to EPA for consideration. In Section 107(d)(1)(A) (42 U.S.C. 7407), the statute states that the governor of each state shall submit a list to EPA of all areas in the state, "designating as ... nonattainment, any area that does not meet (*or that contributes to ambient air quality in a nearby area that does not meet*) an air quality standard" (emphasis added). Areas are identified as "attainment/unclassifiable" when they meet the standard or when the data are insufficient for determining compliance with the NAAQS.

Following state and tribal recommended designation submissions, the EPA Administrator has discretion to make modifications, including to the area boundaries. As required by statute (Section 107(d)1(B)(ii)), the agency must notify the states and tribes regarding any modifications, allowing them sufficient opportunity to demonstrate why a proposed modification is inappropriate, but the final determination rests with EPA.

⁵⁸ For an overview, including statutory authority and regulations, see EPA's "New Source Review (NSR)" at http://www.epa.gov/air/nsr/.

⁵⁹ See Clean Air Act, Part D—Plan Requirements for Nonattainment Areas, sections 171-178, codified at 40 CFR 52.24(f)(10). Section 166 of the CAA authorizes EPA to establish regulations for PSD of any pollutant for which EPA has issued a national standard.

⁶⁰ Though not required, tribes have been encouraged to submit recommendations. The area designation requirements under the CAA (Section 107) are specific with respect to states, but not to tribes. EPA follows the same designation process for tribes per Sections 110(o) and 301(d) of the CAA and pursuant to the 1988 Tribal Authority Rule, which specifies that tribes shall be treated as states in selected cases (40 CFR Part 49). For information regarding tribes that have participated in the PM_{2.5} designation recommendation process, see http://www.epa.gov/pmdesignations.

⁶¹ Section 107(d)(1)(A)(iii) of the CAA provides that any area that EPA cannot designate on the basis of available information as meeting or not meeting the standards should be designated unclassifiable.

Measuring and analyzing air quality to determine where NAAQS are not being met is a key step in determining an area's designation. Attainment or nonattainment designations are made primarily on the basis of three years of federally referenced monitoring data. EPA began developing methods for monitoring fine particles at the time the PM_{2.5} NAAQS were being finalized in 1997, and operation of the network of monitors for PM_{2.5} was phased in from 1999 through 2000. The network of monitors and their locations have been modified over time. Most recently, in a separate action in conjunction with the October 2006 publication of the revised particulates NAAQS, EPA amended its national air quality monitoring requirements, including those for monitoring particle pollution. The amended monitoring requirements were intended to help federal, state, and local air quality agencies by adopting improvements in monitoring technology. Additional modifications to the PM NAAQS monitoring network were included in the final January 2013 rule, as discussed earlier in this report.

In addition to air emission and air quality data, EPA considers a number of other relevant factors when designating nonattainment areas,⁶⁴ and recommends that states apply these factors in their determinations in conjunction with other technical guidance. Examples of these factors include population density and degree of urbanization (including commercial development), growth rates, traffic and commuting patterns, weather and transport patterns, and geography/topography. States and tribes may submit additional information on factors they believe are relevant for EPA to consider.

Nonattainment areas include those counties where pollutant concentrations exceed the standard as well as those that contribute to exceedance of the standard in adjoining counties. Entire metropolitan areas tend to be designated nonattainment, even if only one county in the area has readings worse than the standard. In addition to identifying whether monitored violations are occurring, states' or tribes' boundary recommendations for an area are to also show that violations are not occurring in those portions of the recommended area that have been excluded, and that they do not contain emission sources that contribute to the observed violations.

January 2013 Final Revised PM2.5 Annual NAAQS: Area Designations

The January 2013 final rule revising the $PM_{2.5}$ annual standard, as expected, resulted in an increased number of areas (typically defined by counties or portions of counties) designated nonattainment. Similar to the revisions to the $PM_{2.5}$ daily (24-hour) standard in 2006, the January 2013 revised concentrations for the $PM_{2.5}$ annual standard are expected to affect primarily areas currently in nonattainment for the 2006 standards, but also included counties that have not been previously designated as nonattainment. EPA did not require new nonattainment designations for the $PM_{2.5}$ 24-hour standard or the PM_{10} primary NAAQS since the standards were not changed in the January 2013 final rule.

⁶² A federally referenced monitor is one that has been accepted for use by EPA for comparison of the NAAQS by meeting the design specifications and certain precision and bias (performance) specifications (40 CFR Part 58).

⁶³ Revisions to Ambient Air Monitoring Regulations, final rule, 71 *Federal Register* 61235-61328, October 17, 2006. http://www.epa.gov/air/particlepollution/actions.html.

⁶⁴ See Chapter 5 of the EPA Technical Support Document for December 17, 2004, final designations for the 1997 PM_{2.5} NAAQS and April 2005 modifications, for explanations of these factors; available at http://www.epa.gov/pmdesignations/1997standards/tech.htm.

Section 107(d)(1) of the CAA requires states to submit area designation recommendations no later than one year following the promulgation of a NAAQS standard. For the 2013 PM NAAQS, state recommendations were due by December 13, 2013.⁶⁵ The CAA requires EPA to make its final area designations within one year of the state and tribal recommendations. EPA is required to notify states and tribes of its intended modifications to their recommendations 120 days prior to promulgating final designations. EPA responded to the states with its proposed modifications to their area designation recommendations for the 2013 PM_{2.5} NAAQS for the annual standard in letters on or about August 19, 2014.⁶⁶ As per the CAA, states were provided the opportunity to submit additional relevant information to demonstrate why EPA's modifications to the states' recommendations are inappropriate prior to the agency's final designations.⁶⁷

On December 18, 2014, EPA announced the final area designations, classifying 14 areas as nonattainment for the revised 2013 primary *annual* PM_{2.5} standard.⁶⁸ The areas include 38 counties or portions of counties in six states—California, Idaho, Indiana, Kentucky, Ohio, and Pennsylvania. **Figure 1** presents the final nonattainment area counties (portions of counties are depicted as whole counties), identifying those counties that were previously designated nonattainment for the 1997 or 2006 PM_{2.5} NAAQS, and those not previously designated. EPA also deferred the designation period for 11 other areas composed of 2 entire states (Florida and Tennessee, excluding 3 counties), and 24 counties in three states (Alabama, Georgia, and South Carolina) by up to one year. All other areas of the country (including the District of Columbia, Tribes, and Territories in addition state counties) were designated as "unclassifiable" or as "unclassifiable/attainment."⁶⁹

In accordance with a January 4, 2014, decision by the Circuit Court of the District of Columbia, ⁷⁰ EPA classified all nonattainment areas as "Moderate" under section 188(a) of Subpart 4 of Title I

⁶⁵ States, as well as the District of Columbia, and certain Tribes and Territories, provided their recommendations to EPA by November 2013 (a subset of states submitted revisions in July 2014); see "EPA Area Designations for the 2012 Annual Fine Particle (PM_{2.5}) Standard: State Recommendations and EPA Responses for Area Designations," http://www.epa.gov/pmdesignations/2012standards/staterec.htm. For fact sheets and other information regarding EPA's August 19, 2014 intended designations, see "Area Designations for the 2012 Annual Fine Particle (PM2.5) Standard: Regulatory Actions" at http://www.epa.gov/airquality/particlepollution/designations/2012standards/index.htm.

⁶⁶ EPA's intended area designations were based on more current monitoring data (2011-2013) and several other factors. See "EPA Area Designations for the 2012 Annual Fine Particle (PM_{2.5}) Standard: State Recommendations and EPA Responses for Area Designations," http://www.epa.gov/pmdesignations/2012standards/staterec.htm, and EPA "Area Designations for the 2012 Annual Fine Particle (PM_{2.5}) Standard: Regulatory Actions" at http://www.epa.gov/pmdesignations/2012standards/regs.htm.

⁶⁷ The EPA August 2014 response letters for all states with areas intended designated nonattainment urged states to submit "additional information for the EPA to consider" by October 29, 2014. Several states, including all those with areas EPA intended to designate nonattainment, submitted their responses to the EPA's August 2014 proposed designations by the October 2014 deadline. See footnote 66.

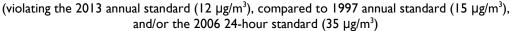
⁶⁸ See EPA "Area Designations for the 2012 Annual Fine Particle (PM_{2.5}) Standard: Regulatory Actions," http://www.epa.gov/pmdesignations/2012standards/regs.htm; see also "Area Designations for the 2012 National Air Quality Standard for Fine Particles: Initial Designations for States and Territories," http://www.epa.gov/pmdesignations/2012standards/state.htm.

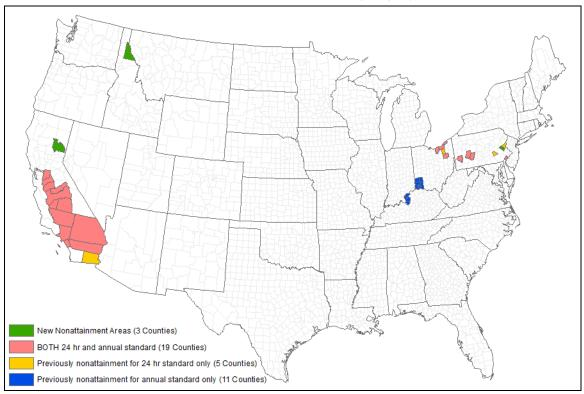
⁶⁹ For an inactive map showing the state by state initial "moderate" nonattainment designations see EPA's website "Area Designations for the 2012 Annual Fine Particle (PM2.5) Standard: Regulatory Actions" at http://www.epa.gov/airquality/particlepollution/designations/2012standards/index.htm.

Natural Resources Defense Council and Sierra Club v. EPA, No. 08-1250 (D.C. Cir. January 4, 2013). See also EPA Particulate Matter Regulatory Actions: Summary of January 4, 2013, Court Decision, http://epa.gov/pm/2013/20130104dcdecision.pdf.

of the CAA as specified in its April 2013 area designation guidance for states. ⁷¹ EPA may reclassify as "Serious" those nonattainment areas that EPA determines cannot practicably attain the PM_{2.5} NAAQS by the applicable attainment date, or if the agency determines that any area has not in fact attained the PM_{2.5} NAAQS after each area's applicable attainment date has passed. EPA had previously implemented the PM_{2.5} NAAQS, including nonattainment determinations for the 1997 and 2006 revisions, under the general implementation provisions in Subpart 1 of Part D of Title I of the act. However, in the January 4, 2013 decision, the Circuit Court of the District of Columbia determined that EPA had erred in implementing the PM_{2.5} NAAQS under Subpart 1, and required the Agency to implement the PM_{2.5} NAAQS under Subpart 4.

Figure 1. EPA December 2014 Counties Designated Nonattainment for 2013 PM_{2.5} NAAQS Compared to Their Final Designations for 2006 and 1997 PM_{2.5} NAAQS





Source: Prepared by the Congressional Research Service with data compiled from EPA's website for PM designations http://www.epa.gov/pmdesignations/. Nonattainment counties for the 2013 PM_{2.5} annual standard are based on EPA's final designations announced December 18, 2014; previously designated nonattainment counties for the annual standard are based on the October 2006 final area designations for the 1997 PM_{2.5} NAAQS; previously designated nonattainment counties for the 24-hour standard are based on EPA's November 2009 final designations for the 2006 PM_{2.5} NAAQS.

Notes: Partial counties are shown on the map as whole counties. EPA's December 2014 final designations did not include any counties or partial counties in Alaska or Hawaii.

⁷¹ See p. 6 of 34 of EPA's "April 2013 Guidance for Area Designations for the 2012 Annual PM_{2.5} NAAQS," http://www.epa.gov/pmdesignations/2012standards/docs/april2013guidance.pdf.

The 2006 revisions to the PM NAAQS tightening the 24-hour standard, which are currently being implemented, primarily affected urban areas. EPA published its final designations of 31 areas in 18 states, comprising 120 counties (89 counties and portions of 31 additional counties) for nonattainment of the revised 2006 24-hour PM_{2.5} standard, on November 13, 2009.⁷² Based on the 2009-2011 data, 28 of the 120 counties designated nonattainment for the 2006 PM 24-hour standard would be in nonattainment for the January 2013 annual standard. The designations, based on 2006 through 2008 air quality monitoring data, included a few counties that were designated nonattainment for PM_{2.5} for the first time, but the majority of the counties identified overlapped with EPA's final nonattainment designations for the 1997 PM_{2.5} NAAQS.⁷³ It is important to note that most of the 1997 PM_{2.5} nonattainment areas were only exceeding the annual standard; thus, tightening the 24-hour standard resulted in an increased number of areas being designated nonattainment based on exceedances of both the 24-hour and the annual standard. The majority of the roughly 3,000 counties throughout the United States (including tribal lands) were designated attainment/unclassifiable, and are not required to impose additional emission control measures to reduce PM_{2.5}.

State Implementation Plans (SIPs)

Under the CAA, EPA sets the nationwide standard for criteria pollutants, and EPA and states are responsible for placing limits on emissions that contribute to criteria pollution and for regulating entities emitting criteria pollutants. Areas designated as attainment/unclassifiable will not have to take steps to improve air quality, but under the statute they must take steps to prevent air quality from deteriorating to unhealthy levels. For those areas designated nonattainment, state, local, and tribal governments must outline detailed control requirements in plans demonstrating how they will meet the 2013 PM_{2.5} annual standard. These plans are defined as State Implementation Plans, and referred to as SIPs (TIPs for tribal implementation plans).

As discussed previously in this CRS report, all initial nonattainment area designations for the 2013 PM_{2.5} annual standard will be classified by EPA as Moderate as provided under Subpart 4 of Part D of Title I of the CAA (section 188(a)), not under the general implementation provisions in Subpart 1 of the act. For the most part, the Subpart 4 SIP requirements for areas classified as Moderate are comparable to those of Subpart 1. However, under Subpart 4 states have 18 months from the date of EPA's final designations to submit SIPs. ⁷⁴ Implementing the PM_{2.5} NAAQS under Subpart 1 required submission of SIPs three years from the date of EPA's final designations. The EPA Moderate nonattainment designations for the 2013 PM_{2.5} NAAQS will be effective 90 days after publication in the Federal Register; thus EPA anticipates that states will need to submit their plans by fall of 2016.⁷⁵

⁷² 74 Federal Register 58688-58781, November 13, 2009; see also "Area Designations for 2006 24-Hour Fine Particulate (PM_{2.5}) Standards—Regulatory Actions," http://www.epa.gov/pmdesignations/2006standards/regs.htm#4. Publication of a final area designation rule for the 2006 24-hour PM_{2.5} NAAQS had been delayed as a result of the incoming Administration's review of the final rule, along with several other agency proposed and final actions introduced toward the end of the previous Administration. See footnote 66.

⁷³ For detailed PM_{2.5} state/county geographical designation recommendations by EPA and those from individual states and tribes, for the 1997 and for the 2006 PM_{2.5} NAAQS, see http://www.epa.gov/pmdesignations.

⁷⁴ Part D of title I of the CAA (§189(a)(2)(B)).

⁷⁵ See EPA's Fact Sheet "Final Area Designations for the Annual Fine Particle Standard Established in 2012," http://www.epa.gov/pmdesignations/2012standards/final/20141218fs.pdf.

Under Subpart 4,⁷⁶ EPA may reclassify as "Serious" any nonattainment area that the agency determines cannot practicably attain the PM_{2.5} NAAQS by the applicable attainment date or those areas classified as Moderate that do not attain the PM_{2.5} NAAQS after their applicable attainment date has passed. Subpart 4 introduces additional statutory SIP planning requirements for areas classified as "Serious." These additional requirements must be reflected in the states' initial SIP submissions.

Subpart 4 requires states to achieve attainment for Moderate areas as expeditiously as practicable, but no later than six years after designation; Serious areas must achieve attainment no later than 10 years from designation as nonattainment. Under the general provisions in Subpart 1, which has no classifications, attainment must be achieved no later than five years from the effective designation date. Both Subpart 4⁷⁸ and Subpart 1⁷⁹ included provisions for extensions.

National Regulations

EPA anticipates that in many cases, stationary and mobile source controls and additional reductions currently being adopted to attain the 2006 PM_{2.5} standards in conjunction with expected emission reductions from implementing national regulations and strategies will help states meet the proposed standards. These national actions EPA referenced include the

- Cross-State Air Pollution Rule (CSAPR);⁸⁰
- Mercury and Air Toxics Standards (MATS);⁸¹
- Light-Duty Vehicle Tier 2 Rule;⁸²
- Heavy Duty Diesel Rule;83
- Clean Air Nonroad Diesel Rule;⁸⁴

76

⁷⁶ CAA §188(b).

⁷⁷ EPA references the "General Preamble" of the CAA and "Addendum" as guidance for the specific Subpart 4 statutory requirements: "State Implementation Plans; General Preamble for the Implementation of Title I of the Clean Air Act Amendments of 1990" (57 *Federal Register* 13498, April 16, 1992) (the "General Preamble") and "State Implementation Plans for Serious PM₁₀ Nonattainment Areas, and Attainment Date Waivers for PM₁₀ Nonattainment Areas Generally; Addendum to the General Preamble for the Implementation of Title I of the Clean Air Act Amendments of 1990" (59 *Federal Register* 41998, August 16, 1994) (the "Addendum").

⁷⁸ EPA may grant no more than two one-year extensions of the initial attainment date for Moderate designated areas under Section 188(d) of the CAA, and no more than five years for areas designated as Serious under Section 188(e).

⁷⁹ Under Section 172(a)(2)(A) of the CAA, EPA may grant an area an extension of the initial attainment date for one to five years (in no case later than 10 years after the designation date for the area).

⁸⁰ 76 Federal Register 48208-48483, August 8, 2011. The CSAPR was intended to replace EPA's 2005 Clean Air Interstate Rule (CAIR, 70 Federal Register 25162, May 12, 2005), promulgated under the CAA, 42 U.S.C. 7401 et seq.; see http://www.epa.gov/crossstaterule/index.html. The CAIR had been remanded by the D.C. Circuit and to EPA in 2008 (North Carolina v. EPA 531 F.3d 896 (D.C. Cir. 2008)). For information regarding the CAIR rule see CRS Report RL34589, Clean Air After the CAIR Decision: Multi-Pollutant Approaches to Controlling Powerplant Emissions, by James E. McCarthy, Larry Parker, and Robert Meltz, and EPA "Clean Air Interstate Rule" at http://www.epa.gov/air/interstateairquality/#older.

^{81 77} Federal Register 9304-9513, February 16, 2012.

^{82 65} Federal Register 6822-6870, February 10, 2000.

^{83 65} Federal Register 59896-59978, October 6, 2000.

^{84 69} Federal Register 38958-39273, January 29, 2004.

- Regional Haze Regulations and Guidelines for Best Available Retrofit Technology Determinations;⁸⁵
- NOx Emission Standard for New Commercial Aircraft Engines;⁸⁶
- Emissions Standards for Locomotives and Marine Compression-Ignition Engines: 87
- Control of Emissions from Nonroad Spark Ignition Engines and Equipment;⁸⁸
- Category 3 Oceangoing Vessels;⁸⁹
- Reciprocating Internal Combustion Engines (RICE) National Emissions Standards for Hazardous Air Pollutants (NESHAPS);⁹⁰ and
- New Source Performance Standards and Emissions Guidelines for Hospital/Medical/Infectious Waste Incinerators Final Rule Amendments.⁹¹

Stakeholders and some Members of Congress are skeptical about EPA's expectations with respect to the corollary benefits associated with some of these regulations, and raise concerns about pending efforts to delay some of the more recent programs and historical delays of others. Of particular concern are the Cross-State Air Pollution Rule ("Cross-State Rule," or CSAPR), 92 which was to have gone into effect in 2012 but was stayed in December 2011, then vacated on August 21, 2012, by the D.C. Circuit Court of Appeals, 93 and the Mercury and Air Toxics Standards (MATS), which EPA itself has stayed with regard to new plants, pending reconsideration. On October 5, 2012, the U.S. Department of Justice filed a petition 94 seeking en banc rehearing of the D.C. Circuit's August 21, 2012, decision regarding the CSAPR. The D.C. Circuit denied requests for both a panel and the en banc rehearing on January 24, 2013. 95 To date, EPA has not made a decision regarding its response to the Court's denial for a rehearing. Other rules remanded or reconsidered include the hazardous air pollutant ("MACT") standards for boilers and cement kilns. EPA has delayed implementation of the boiler MACT rules for more

^{85 70} Federal Register 39104-39172, July 6, 2005.

^{86 70} Federal Register 69644-69687, November 17, 2005.

^{87 73} Federal Register 37095-37144, republished June 30, 2008.

^{88 73} Federal Register 59034-59380, October 8, 2008.

⁸⁹ 75 Federal Register 22896-23065, April 30, 2010.

 $^{^{90}}$ 75 Federal Register 51570-51608, August 20, 2010; Proposed Amendments 77 Federal Register 33812-33857, June 7, 2012.

⁹¹ 74 Federal Register 51415, October 6, 2009.

⁹² See U.S. EPA, "Federal Implementation Plans: Interstate Transport of Fine Particulate Matter and Ozone and Correction of SIP Approvals," 76 Federal Register 48208-48483, August 8, 2011, http://www.gpo.gov/fdsys/pkg/FR-2011-08-08/pdf/2011-17600.pdf. Explanatory and background material can be found on EPA's website at http://www.epa.gov/crossstaterule/actions.html. See also footnote 80.

⁹³ EME Homer City Generation, L.P. v. Environmental Protection Agency, D.C. Cir., No. 11-1302, August 21, 2012, http://www.cadc.uscourts.gov/internet/opinions.nsf/19346B280C78405C85257A61004DC0E5/\$file/11-1302-1390314.pdf. See also U.S. EPA's website, "Cross-State Air Pollution Rule (CSAPR)," http://epa.gov/crossstaterule/for this decision and other related documents.

⁹⁴ U.S. EPA, http://epa.gov/crossstaterule/pdfs/Rehearing_Petition_617874.pdf. For status of the petition see EPA website, "Cross-State Air Pollution Rule (CSAPR)," at http://epa.gov/crossstaterule/.

⁹⁵ EME Homer City Generation, L.P. v. Environmental Protection Agency, D.C. Cir., No. 11-1302, January 24, 2013, Orders. See U.S. EPA's website, "Cross-State Air Pollution Rule (CSAPR)," http://epa.gov/crossstaterule/.

than a year and a half while considering changes to the requirements. The agency has also extended the compliance deadline for the cement kiln MACT by two years.

Potential Impacts of More Stringent PM Standards

The impacts of the revising PM NAAQS can be both potentially far-reaching and indirect. As discussed earlier in this report, the NAAQS by itself does not compel any specific direct pollution control measures. Rather it starts a process that could result in significant required investments by emitting sources in control measures. In addition to these costs, the eventual result is projected by EPA to be potentially significant health benefits. Estimates of health and welfare risk reductions and costs associated with control strategies for areas potentially not in compliance provide some insights into potential impacts of the June 2012 proposed and January 2013 final revisions to the PM NAAQS.

The Clean Air Act requires that NAAQS be set solely on the basis of public health and welfare protection, while costs and feasibility are generally taken into account in implementation of the NAAQS (a process that is primarily a state responsibility). As discussed previously, in setting and revising the NAAQS, the CAA directs the EPA Administrator to protect public health *with an adequate margin of safety*. This language has been interpreted, both by the agency and by the courts, as requiring standards be based on a review of the health impacts, without consideration of the costs, technological feasibility, or other nonhealth criteria. 96

Nevertheless, coinciding with the PM NAAQS final rule released on December 14, 2012, and proposed rule in the June 29, 2012, *Federal Register*, EPA released regulatory impact analyses (RIA)⁹⁷ assessing the costs and benefits of setting the standard at the proposed and other alternative levels, to meet its obligations under Executive Order 12866 and in compliance with guidance from the White House Office of Management and Budget.⁹⁸ EPA emphasized that the RIA is for informational purposes and that decisions regarding revisions to the PM NAAQS are not based on consideration of the analyses in the RIA in any way. In addition, the expected costs are more difficult to predict than for many other regulations because the ultimate pollution control requirements, which are the primary costs, will depend on a variety of factors, such as state regulatory decisions and the results of monitoring and modeling analysis of designated areas that are not fully knowable at this time.

In part in response to comments received and considered following the June 2012 proposal, EPA revised its RIA for the final rule. ⁹⁹ **Table 2** below presents a range of EPA's estimated economic costs, monetized benefits, and net benefits (subtracting total costs from the monetized benefits)

-

⁹⁶ With regard to the nonrelevance of cost considerations, see generally Whitman v. American Trucking Associations, 531 U.S. 457, 465-472, 475-76 (2001).

⁹⁷ U.S. EPA, "Regulatory Impact Analysis for the Final Revisions to the National Ambient Air Quality Standards for Particulate Matter," http://www.epa.gov/pm/2012/finalria.pdf, and U.S. EPA, "Regulatory Impact Analysis for the Proposed Revisions to the National Ambient Air Quality Standards for Particulate Matter," EPA-452/R-12-003 June 2012, available at http://www.epa.gov/ttn/ecas/ria.html.

⁹⁸ 58 Federal Register 51735, October 4, 1993. See the White House OMB website, Regulatory Matters, at http://www.whitehouse.gov/omb/regulatory affairs/default.

⁹⁹ See footnote 54.

associated with achieving the revised PM_{2.5} standards in the final rule published in January 2013, and other alternatives considered as presented in EPA's revised RIA.

Table 2. EPA's Estimated Total Monetized Benefits, Costs, and Net Benefits of Attaining Alternative PM_{2.5} NAAQS as in 2020 for the January 2013 Final Rule

(2010 \$ in millions)

Final and Alternative Annual Standard (µg/m³)	Estimated Monetized Benefits ^a		Estimated Total Costs ^b	Estimated Benefits	Net
Discount Rate ^c					
	3%	7%	7%	3%	7%
13	\$1,300 to \$2,900		\$11 to \$100	\$1,200 to \$2,900	\$1,100 to \$2,600
12	\$4,000 to \$9,100	\$3,600 to \$8,200	\$53 to \$350	\$3,700 to \$9,000	\$3,300 to \$8,100
11	\$13,000 to \$29,000	\$12,000 to \$26,000	\$320 to \$1,700	\$11,000 to \$29,000	\$10,000 to \$26,000

Source: Adapted from Environmental Protection Agency's "U.S. EPA, "Regulatory Impact Analysis for the Final Revisions to the National Ambient Air Quality Standards for Particulate Matter," December 2012, Table ES-2, p. ES-15, http://www.epa.gov/pm/2012/finalria.pdf. Estimates and results are as reported by EPA and have been rounded after calculation.

Note: Results are rounded to two significant digits after calculation for presentation and computation as reported by EPA. Estimates (costs and benefits) reflect full attainment in 2020, which includes implementation of several national programs and are incremental to compliance with the 2006 PM_{2.5} NAAQS. The discount rates are as recommended in EPA's *Guidelines for Preparing Economic Analyses* (2000) and OMB Circular A-4 (2003).

- a. The reduction in premature deaths each year accounts for over 90% of total monetized benefits. Mortality risk evaluation assumes discounting over the Science Advisory Board-recommended 20-year segmented lag structure. Not all possible benefits or "disbenefits" are quantified and monetized in this analysis. Data limitations prevented EPA from quantifying these endpoints, and as such, these benefits are inherently more uncertain than those benefits that EPA was able to quantify.
- b. The two cost estimates do not represent lower- and upper-bound estimates, but represent estimates generated by two different methodologies. The lower estimate is generated using the fixed-cost methodology, which assumes that technological change and innovation will result in the availability of additional controls by 2020 that are similar in cost to the higher end of the cost range for current, known controls. The higher estimate is generated using the hybrid methodology, which assumes that while additional controls may become available by 2020, they become available at an increasing cost, and the increasing cost varies by geographic area and by degree of difficulty associated with obtaining the needed emissions reductions.
- c. Due to data limitations, EPA was unable to discount compliance costs for all sectors at the 3% discount rate. Consequently, the net benefit calculations at 3% were computed by subtracting the costs at the 7% rate from the monetized benefits with the 3% rate.

As shown in **Table 2**, EPA estimated that the monetized benefits associated with the January 2013 final revised PM_{2.5} annual standard of 12 μ g/m³ would range \$4.0 billion to \$9.1 billion per year in 2020 (2010 \$), compared to annual costs ranging from \$53.0 million to \$350.0 million. EPA also noted that a full accounting of benefits would include additional environmental and societal benefits that were not quantified in the analysis. The basis for the benefits calculations¹⁰⁰ is health

¹⁰⁰ See p. Section ES.2.2. beginning on p. ES-10, and discussion of health benefits in Chapter 5 beginning p. 5-1, and (continued...)

and welfare impacts attributable to reductions in ambient concentration of PM_{2.5} resulting from a reasonable, but "speculative," array of known state implementation emission control strategies selected by EPA for purposes of analysis. The analysis does not model the specific actions that each state will undertake or emerging technologies in implementing the alternative PM_{2.5} NAAOS. EPA notes that reductions in annual premature deaths represent a substantial proportion of total monetized benefits (over 90%). 101

EPA estimated total costs under partial and full attainment of several alternative PM standards. 102 The engineering costs generally include the costs of purchasing, installing, and operating the referenced control technologies. The technologies and control strategies selected for analysis are illustrative of one way in which nonattainment areas could meet a revised standard. EPA anticipates that in actual SIPS, state and local governments will consider programs that are best suited for local conditions as there are various options for potential control programs that would bring areas into attainment with alternative standards. EPA includes a detailed discussion of the limitations and uncertainties associated with the benefits assumptions and analyses. ¹⁰³

While recognizing the need to adequately protect against potential health concerns associated with PM, some Members and stakeholders are apprehensive that EPA has underestimated potential costs and are concerned with the potential monetary consequences associated given the current economic environment. In particular, some stakeholders question the validity of EPA's reliance on the associated impacts of other national regulations in reducing the potential burdens. Critics are concerned that this results in underestimating the number of areas (counties) likely to be affected in terms of their ability to attain the proposed alternative PM NAAQS and the expected associated costs of necessary measures that will be required in the form of SIPs.

Reaction to the Revised PM NAAOS

Prior to EPA's June 2012 proposed rule to revise the PM NAAQS, stakeholders were providing evidence and arguments in letters, press releases, at public hearings and other forums for their preferred recommendations, and EPA received numerous comments during various stages of development of the criteria and policy documents. In general, business and industry opposed more stringent standards particularly in light of the current national and global economic environment; and public health and environmental advocacy groups advocated support for more stringent standards based on the continuing evidence of health effects from ongoing scientific research. As mentioned earlier, several states petitioned EPA, and subsequently filed suit in the D.C. Circuit Court urging timely completion of EPA's review of the PM NAAQS in response to the February 2009 remand. Other state air quality regulators recognized the need to ensure adequate health protection from PM, but expressed concerns about the impacts of more stringent PM NAAQS on already strained state budgets.

Proponents of more stringent standards generally stress that

(...continued)

welfare benefits in Chapter 6 p. 6-1 of the EPA December 2012 RIA, footnote 97.

Congressional Research Service

¹⁰¹ U.S. EPA, p. ES-15 December 2012 RIA; see footnote 97.

¹⁰² See discussion for engineering cost analysis in Chapter 7 beginning p. 7-1 (pdf p. 455) June 2012 RIA, footnote 97.

¹⁰³ See the Executive Summary in the RIA accompanying the January 2013 final rule: ES.4 Caveats and Limitations, beginning on p. ES-21.

- the PM_{2.5} standards should be at least as stringent as the more stringent combined daily and annual levels recommended in the 2006 EPA staff paper, and those recommended by the CASAC;
- scientific evidence of adverse health effects is more compelling than when the standards were revised in 2006;
- more stringent standards ensure continued progress toward protection of public health with an adequate margin of safety as required by the CAA; and
- welfare effects, particularly visibility, should be enhanced.

Critics of more stringent PM NAAQS stress that

- more stringent (and in some cases the existing) standards are not justified by the scientific evidence; the proposal does not take into account studies completed since the 2009 cutoff;
- requiring the same level of stringency for all fine particles without distinguishing sources is unfounded;
- costs and adverse impacts on regions and sectors of the economy are excessive;
- EPA has potentially overstated the expected benefits and underestimated expected costs;
- revising the standards could impede implementation of the existing (2006) PM NAAQS and the process of bringing areas into compliance, given the current status of this process;
- the benefits (and costs) associated with implementation of the 2006 PM NAAQS, as well as compliance with other relatively recent EPA air quality regulations that are being implemented, have not yet been realized; and
- revisions to PM NAAQS are unnecessary as shown by EPA's trends data that annual and 24-hour measured PM national concentrations have declined 24% and 28% respectively from 2001 to 2010.

Congressional Activity

Not long after EPA's release of its PM NAAQS proposal, the House Committee on Energy and Commerce Subcommittee on Energy and Power held a hearing on June 28, 2012, ¹⁰⁴ on the potential impacts of tightening the PM_{2.5} NAAQS. The focus of the debate was the regulatory costs and burdens associated with the implementation of the revised standards, and potential impacts on economic growth, employment and consumers. Just prior to EPA's release of the June 2012 proposal, several Members urged the Administrator to include retaining the current (as of 2006) PM_{2.5} standard as an option for consideration in the agency's proposal. ¹⁰⁵ In November

¹⁰⁴ House Committee on Energy and Commerce Subcommittee on Energy and Power June 28, 2012 hearing entitled, "The American Energy Initiative: A Focus on the New Proposal to Tighten National Standards for Fine Particulate Matter," http://energycommerce.house.gov/hearing/american-energy-initiative-focus-new-proposal-tighten-nationalstandards-fine-particulate.

¹⁰⁵ See joint letter from Representatives Fred Upton, Chairman, Committee on Energy and Commerce, Ed Whitfield, (continued...)

2012, some Members¹⁰⁶ urged EPA to consider delaying the final rule, while conversely, others, along with some state attorneys general, ¹⁰⁷ supported timely completion of the agency's review. As mentioned earlier in this report, also in November 2012, some Members recommended EPA reconsider its calculations of costs and benefits supporting the proposed rule. Also, although the January 15, 2013, final rule did not modify the standards for inhalable "coarse" particles larger than 2.5 but smaller than 10 microns (PM_{10}), nor were modifications proposed in June 2012, some Members maintained a particular interest in EPA's consideration of the PM₁₀ standards.

During the second session of the 111th and during the first session of the 112th Congress, some Members raised concerns in letters to the EPA Administrator and during oversight hearings 108 about EPA's staff draft reports and CASAC recommendations regarding changes to the PM NAAQS leading up to the June 2012 proposal. Some Members expressed their concerns of potential impacts that the options for changing PM NAAOS standards could have on industry and on agricultural operations. In letters to the EPA Administrator, several Members also communicated their particular concerns with the agency's consideration of stricter standards for coarse particulates (PM₁₀), including apprehensions of how changes may affect the agricultural community. 109 Additionally, during the 112th Congress, the House-passed Farm Dust Regulation Prevention Act of 2011 (H.R. 1633) would have prohibited EPA from proposing, finalizing, implementing, or enforcing any regulation revising primary or secondary NAAOS applicable to PM "... with an aerodynamic diameter greater than 2.5 micrometers ..." for one year. Further, the House-passed bill would have amended the CAA to exempt "nuisance dust" from the act and would have excluded nuisance dust from references in the act to particulate matter "... except with respect to geographic areas where such dust is not regulated under state, tribal, or local law...." Nuisance dust was defined in the bill as particulate matter that

(1) is generated primarily from natural sources, unpaved roads, agricultural activities, earth moving, or other activities typically conducted in rural areas; (2) consists primarily of soil, other natural or biological materials, windblown dust, or some combination thereof; (3) is not emitted directly into the ambient air from combustion, such as exhaust from combustion engines and emissions from stationary combustion processes; (4) is not comprised of

(...continued)

Chairman, Subcommittee on Energy and Power, and Joe Barton, Chairman Emeritus, June 6, 2012, http://energycommerce.house.gov/letter/letter-epa-regarding-national-ambient-air-quality-standards.

¹⁰⁶ See November 21, 2012, letter from 47 Members of the House of Representatives to the U.S. EPA Administrator, http://latta.house.gov/uploadedfiles/2012 11 29 final pm2 5 letter signed w attchmt.pdf. Also see press release available on Representative Bob Latta's website at http://latta.house.gov/news/documentsingle.aspx?DocumentID=

¹⁰⁷ See December 6, 2012, letter from nine State Attorneys General to the Acting Administrator of the Office of Information and Regulatory Affairs, the White House Office of Management and Budget, http://www.eenews.net/ assets/2012/12/10/document gw 02.pdf.

¹⁰⁸ For example, U.S. Congress, Senate Committee on Agriculture, Nutrition, and Forestry, Oversight Hearing to Examine the Impact of EPA Regulation on Agriculture, 111th Cong., 2nd sess., September 23, 2010; and U.S. Congress, House Committee on Agriculture, Public Hearing to Review the Impact of EPA Regulation on Agriculture, 112th Cong., 1st sess., March 10, 2011.

¹⁰⁹ Examples of letters to EPA Administrator Lisa Jackson include, but are not limited to, a joint letter from 99 House Members, March 29, 2011, http://fincher.house.gov/press-release/fincher-noem-call-epa-abandon-unreasonable-duststandards; a joint letter from 75 House Members, September 27, 2010, http://agriculture.house.gov/letter/letter-epanational-ambient-air-quality-standards-naags-particulate-matter-dust; a joint letter from 21 Senators, July 23, 2010, http://grassley.senate.gov/about/upload/Agriculture-07-23-10-dust-letter-to-EPA-signed-version-doc.pdf; an August 5, 2010, joint letter from former Senators Kent Conrad and Byron Dorgan and former Representative Earl Pomeroy. See also CRS Report R41622, Environmental Regulation and Agriculture, coordinated by Megan Stubbs.

residuals from the combustion of coal; and (5) does not include radioactive particulate matter produced from uranium mining or processing.

A general provision included in FY2012 House-reported EPA appropriations language (H.R. 2584, Title IV, and §454)¹¹⁰ would have restricted the use of FY2012 appropriations "to modify the national primary ambient air quality standard or the national secondary ambient air quality standard applicable to coarse particulate matter (generally referred to as "PM₁₀")."¹¹¹ No comparable provision was retained in the Consolidated Appropriations Act, 2012 (P.L. 112-74), enacted December 23, 2011, which ultimately included EPA's FY2012 appropriation.

NAAQS decisions have often been a source of significant concern to many in Congress. The evolution and development of the PM (and ozone) NAAQS, in particular, have been the subject of extensive oversight. For example, following promulgations of the 1997 NAAQS Congress held 28 days of hearings on the EPA rule. Congress enacted legislation specifying deadlines for implementation of the 1997 standard, funding for monitoring and research of potential health effects, and the coordination of the PM (and ozone) standard with other air quality regulations. During the 109th Congress, hearings were held regarding implementation and review of the PM NAAQS leading up to promulgations of the 2006 PM NAAQS.

Because of the potential impacts PM NAAQS could have on both public health and the economy, EPA's final rule published on January 15, 2013, modifying these standards generated mixed reactions from some Members, and the issue will likely be of continued interest in the 114th Congress, as will EPA's next five-year review of the PM NAAQS, which the agency commenced at the beginning of December 2014.¹¹³

Conclusions

EPA's changes to the PM NAAQS in its final rule published on January 15, 2013, following completion of its statutorily required review, have continued to garner attention and conflicting concerns among a diverse array of stakeholders, and in Congress. As evidenced by the history of the PM NAAQS, the level of scrutiny and oversight could increase in the coming months. Because both the health and economic consequences of particulate matter standards are potentially significant, the PM NAAQS are likely to remain a prominent issue in the 113th Congress.

¹¹⁰ The Department of the Interior, Environment, and Related Agencies Appropriations Act, 2012 (H.R. 2584, Title IV Section 454) as reported by the House Committee on Appropriations on July 19, 2011. From July 25, 2011, to July 28, 2011, the House considered H.R. 2584 as reported July 19, 2011, but the House floor debate was suspended.

¹¹¹ See CRS Report R42332, *Environmental Protection Agency (EPA) FY2012 Appropriations*, by Robert Esworthy, and CRS Report R41979, *Environmental Protection Agency (EPA) FY2012 Appropriations: Overview of Provisions in H.R. 2584 as Reported*, by Robert Esworthy.

¹¹² For example, see U.S. Senate Committee on Environment and Public Works, Subcommittee on Clean Air, Climate Change, and Nuclear Safety, *Implementation of the Existing Particulate Matter and Ozone Air Quality Standards*, November 10, 2005.

¹¹³ U.S. Environmental Protection Agency, "Notice of Workshop and Call for Information on Integrated Science Assessment for Particulate Matter," 79 *Federal Register* 71764, December 3, 2014, http://www.gpo.gov/fdsys/pkg/FR-2014-12-03/pdf/2014-28278.pdf.

EPA asserts that its review and analyses of scientific evidence showed that revising the PM NAAQS could potentially result in fewer adverse health effects for the general population and particularly sensitive populations such as children, asthmatics, and the elderly, as well as improved welfare effects. Nonetheless, concerns remain with regard to the potential associated costs. In its assessment of the impacts of revising the PM NAAQS, EPA expected that relatively few additional areas (counties) would be in nonattainment and require more stringent pollution controls to achieve compliance. Industry, some Members, and some state representatives remained concerned that the January 2013 revised PM NAAQS would result in more areas than anticipated by EPA being classified as nonattainment and needing to implement new controls on particulate matter. Further, they are concerned that stricter standards may mean more costs for the transportation and industrial sectors, including utilities, refineries, and the trucking industry, affected by particulate matter controls. Others stress that related ongoing control efforts from prior and recently promulgated actions are expected to reduce the potential number of nonattainment areas, or at least facilitate compliance.

EPA's review and establishment of the 1997 PM NAAQS was the subject of litigation and challenges, including a Supreme Court decision in 2001. 114 EPA's 1997 promulgation of standards for both coarse and fine particulate matter prompted critics to charge EPA with over-regulation and spurred environmental groups to claim that EPA had not gone far enough. Not only was the science behind the PM NAAQS challenged, but EPA was also accused of unconstitutional behavior. More than 100 plaintiffs sued to overturn the standard. Although EPA's decision to issue the standards was upheld unanimously by the Supreme Court, for the most part, stakeholders on both sides of the issue continued to advocate their recommendations for more stringent and less stringent PM standard. Several states and industry, agriculture, business, and environmental and public health advocacy groups petitioned the U.S. Court of Appeals for the District of Columbia Circuit, challenging certain aspects of EPA's revisions of the PM NAAQS as promulgated December 2006. A February 24, 2009, decision by the D.C. Circuit granted the petitions in part, denying other challenges, and remanded the standards to EPA for further consideration. The court did not specifically vacate the 2006 PM NAAQS and implementation is currently underway.

EPA received considerable (more than 230,000 written) comments in response to the June 2012 proposal. Concerned stakeholders may return to the courts or initiate challenges in response to the final standards published on January 15, 2013, thus potentially furthering delays in designating nonattainment areas, and states' development and implementation of SIPs.

¹¹⁴ Whitman v. American Trucking Associations, 531 U.S. 457 (2001). Along with deciding issues specific to PM and ozone, the Court ruled unanimously that costs could not be considered in setting primary (health based) NAAQS.

Appendix A. Chronological Summary of Key Milestones Subsequent to the January 2013 PM NAAQS Final Rule

As part of the D.C. Circuit's decision and a related Consent Agreement, EPA agreed to issue final revised PM NAAQS by December 14, 2012. The timeline presented in **Table A-1** below reflects the most recent projected milestone dates subsequent to the January 15, 2013, publication of the final rule revising the PM NAAQS. These milestones are driven primarily by statutory requirements under the CAA, and are based on milestones identified in the June 29, 2012, *Federal Register* and EPA fact sheets accompanying the agency's proposed and final regulatory actions. The CAA does not specify a timeframe with regard to when states must meet secondary PM standards; relevant milestones are determined by EPA and states through the implementation planning process.

Table A-1. Milestone Chronology for Actions Subsequent to the January 2013 Final Revisions to the PM NAAQS

Actual and Projected Date	January 2013 Revised PM NAAQS Milestones
December 14, 2012, Final Rule Released (F.R. published on January 15, 2013)	The EPA Administrator signed the final rule on December 14, 2012, as per the D.C. Circuit June 2012 and as agreed to under a Consent Decree. The final rule was published in the F.R. on January 15, 2013.
December 2013 Proposal of Area Designations (required by CAA within one year after promulgation of PM NAAQS final rule)—Completed	State-tribal area designation recommendations (based on 2010-2012 monitoring data).
August 2014 EPA Response–Completed	EPA notifies states and tribes regarding modifications to their recommendations.
December 2014 Final Area Designations (required one year after states and tribes make recommendations)—Completed	EPA promulgates final area designations; expected effective data early 2015.
No Date Available (pending)	EPA proposes PM _{2.5} implementation rule.
Early 2016 (one year after the final designation effective date of early 2015)	States with new transportation projects submit conformity determination within one year of the effective date of nonattainment designation.
Not Available	EPA promulgates final PM _{2.5} implementation rule.
Early 2018 (3 years after final area designations effective date of January 15, 2013)	States and tribes are to submit revised implementation plans (SIPs) to achieve $PM_{2.5}$ compliance in nonattainment areas required three years after final designations.
Early 2020-2025 (5-10 years after final area designations effective date of January 15, 2013)	CAA NAAQS statutory compliance deadline that States must meet the health standards "as expeditiously as practicable" but not later than five years after designations. A state may request a possible extension to 2025, depending on the severity of an area's fine particle pollution problems and the availability of pollution controls.

Source: Prepared by CRS based on U.S. Environmental Protection Agency fact sheets, technical documents, guidance accompanying the EPA PM NAAQS final rule published on January 15, 2013, 77 Federal Register 38889-39055, and the proposed rule, 77 Federal Register 38889-39055, June 29, 2012. See http://www.epa.gov/pm/actions.html.

Appendix B. Supporting EPA Scientific and Policy Documents, and CASAC Review

Table B-I. Chronological Listing of EPA Workshops, and Technical and Policy Documents in Support of the 2013 Revised PM NAAQS

Workshop/Draft or Final Document	Date
ntegrated Science Assessment for Particulate Matter: Call for Information	June 2007
Workshop to Discuss Policy-Relevant Science to Inform EPA's Integrated Plan for the Review of the Primary PM NAAQS - Final Agenda	July 2007
Workshop to Discuss Policy-Relevant Science to Inform EPA's Integrated Plan for the Review of the Secondary PM NAAQS - Final Agenda	July 2007
PM NAAQS Integrated Review Plan - Draft	October 2007
PM NAAQS Integrated Review Plan - Final	March 2008
Notice of Workshop to Review Initial Draft Materials for the PM Integrated Science Assessment	May 2008
ntegrated Science Assessment for Particulate Matter - First External Review Draft	December 2008
PM NAAQS: Scope and Methods Plan for Urban Visibility Impact Assessment	February 2009
PM NAAQS: Scope and Methods Plan for Health Risk and Exposure Assessment	February 2009
ntegrated Science Assessment for Particulate Matter - Second External Review Draft	July 2009
Particulate Matter Urban-Focused Visibility Assessment—External Review Draft	September 2009
Risk Assessment to Support the Review of the PM Primary National Ambient Air Quality Standards - External Review Draft	September 2009
Review of Urban Visibility Public Preference Studies (Final Report)	September 2009
Jrban-Focused Visibility Assessment Data File	November 2009
Corrections to Relative Humidity Values Used in the Draft UFVA, Corrected Graphics, Tables, and Availability of Detailed Data File for Current Conditions	November 2009
ntegrated Science Assessment for PM (Final Report)	December 2009
Particulate Matter Urban-Focused Visibility Assessment - Second External Review Draft	January 2010
Statistical Analysis of Existing Urban Visibility Preference Studies	February 2010
Corrections to Relative Humidity Values Used in the Draft Urban-Focused Visibility Assessment, Availability of Data File Comparing Incorrect RH Data to Corrected RH Data for Atlanta and Birmingham	February 2010
Quantitative Health Risk Assessment for Particulate Matter—Second External Review Draft	February 2010
Revision to Section 3.3.5 of the Second External Review Draft of the PM Urban Visibility Assessment	March 2010
Analyses of PM2.5 Data for the PM NAAQS Review, Hassett-Sipple	March 2010
Quantitative Health Risk Assessment for Particulate Matter - Final Report	June 2010
Quantitative Health Risk Assessment for Particular Matter - Air Quality Data Files (for hybrid rollback-based analyses)	June 2010
Quantitative Health Risk Assessment for Particular Matter - Air Quality Data Files (for proportional and locally focused rollback-based analyses)	June 2010

Workshop/Draft or Final Document	Date
Particulate Matter Urban-Focused Visibility Assessment - Final Document	July 2010
PM10 and PM10-2.5 Air Quality Analyses, Schmidt and Jenkins	July 2010
Particulate Matter Air Quality Data Requested from Epidemiologic Study Authors	July 2010
SANDWICH-Related Correction to the UFVA Data File, as Used for the Final Document	July 2010
Explanation of Error in Table 4-3 of the Final UFVA	July 2010
PM2.5 Air Quality Analyses	July 2010
Assessment of the Use of Speciated PM2.5 Mass-Calculated Light Extinction as a Secondary PM NAAQS Indicator of Visibility	November 2010
Simplified Approaches for Calculation of Hourly PM2.5 Light Extinction Values From Hourly PM2.5 Mass and Relative Humidity Data and 24-hour PM2.5 Composition Data	November 2010
Supplemental analysis of PM10 Air Quality from Locations Evaluated by Zanobetti and Schwartz (2009)	February 2011
PM2.5 Air Quality Analyses - Update	April 2011
PM10 and PM10-2.5 Air Quality Analyses	April 2011
PM2.5 Distributional Statistical Analyses	April 2011
Assessment of PM2.5 FEMs Compared to Collocated FRMs	April 2011
Investigation of I-hour PM2.5 Mass Concentration Data from EPA-Approved Continuous Federal Equivalent Method Analyzers	April 2011
Documentation of Measurement Uncertainty Estimates of Collocated Chemical Speciation Network and IMPROVE Data for Use in the Secondary PM2.5 Standard for Visibility	June 2012
Recommendations for Sampling Artifact Correction for PM2.5 Organic Carbon	June 2012
Technical Analyses to Support Surrogacy Policy for Proposed Secondary PM2.5 NAAQS under NSR/PSD Programs	June 2012

Source: Prepared by CRS based on U.S. Environmental Protection Agency fact sheets, list of technical documents available on its website Technology Transfer Network (TNN) National Ambient Air Quality Standards (NAAQS): Particulate Matter (PM) Standards—Documents from Current Review at http://www.epa.gov/ttn/naaqs/standards/pm/s_pm_index.html, and 77 Federal Register 38889-39055, June 29, 2012.

Table B-2. Chronological Listing of CASAC Reviews and Consultations

Review/Consultation	Date
CASAC Particulate Matter Review Panel's Consultation on EPA's Draft Integrated Review Plan for the National Ambient Air Quality Standards for Particulate Matter - Teleconference	November 2007
CASAC Particulate Matter Review Panel's Consultation on EPA's Draft Integrated Review Plan for the National Ambient Air Quality Standards for Particulate Matter - Report	January 2008
Consultation on Ambient Air Monitoring Issues Related to the Coarse Particle Speciation by the Clean Air Scientific Advisory Committee (CASAC) Ambient Air Monitoring & Methods Subcommittee (AAMMS)	March 2009
Review of EPA's Integrated Science Assessment for Particulate Matter (First External Review Draft December 2008)	May 2009
Consultation on EPA's Particulate Matter National Ambient Air Quality Standards: Scope and Methods Plan for Health Risk and Exposure Assessment	May 2009
Consultation on EPA's Particulate Matter National Ambient Air Quality Standards: Scope and Methods Plan for Urban Visibility Impact Assessment	May 2009
Review of Integrated Science Assessment for Particulate Matter (Second External Review Draft, July 2009)	November 2009
Review of Particulate Matter Urban-Focused Visibility Assessment (External Review Draft, September 2009)	November 2009
Review of Risk Assessment to Support the Review of the Particulate Matter (PM) Primary National Ambient Air Quality Standards—External Review Draft (September 2009)	November 2009
CASAC Review of Particulate Matter Urban-Focused Visibility Assessment—Second External Review Draft (January 2010)	April 2010
CASAC Review of Quantitative Health Risk Assessment for Particulate Matter—Second External Review Draft (February 2010)	April 2010
Review of the White Paper on Particulate Matter (PM) Light Extinction Measurements	April 2010
CASAC Review of Policy Assessment for the Review of the PM NAAQS—First External Review Draft (March 2010)	May 2010
CASAC Review of Policy Assessment for the Review of the PM NAAQS—Second External Review Draft (June 2010)	September 2010

Source: Prepared by CRS based on U.S. Environmental Protection Agency fact sheets, list of CASAC documents available on EPA's websites "EPA Clean Air Scientific Advisory Committee (CASAC) Final Reports by Topic" at http://yosemite.epa.gov/sab/sabproduct.nsf/WebReportsbyTopicCASAC!OpenView, and 77 Federal Register 38889-39055, June 29, 2012.

Appendix C. Comparison of Potential Nonattainment Areas for the January 2013 Final Revised PM_{2.5} Annual Standard with the Final Designations for the 2006 and 1997 PM_{2.5} NAAQS

Based on anticipated reductions associated with several other existing national air pollution control regulations and programs (see discussion in "National Regulations" section), EPA had predicted that seven counties in California would be the only areas unable to meet the new PM_{2.5} primary standard by 2020. Additionally, for illustrative purposes, EPA identified 66 counties with monitors that showed concentrations of PM_{2.5} that would exceed the revised limit of the primary annual standard of 12 μ g/m³ based on 2009-2011 air quality monitoring data. According to EPA, 47 of these counties were determined nonattainment areas previously for PM_{2.5} NAAQS based on earlier monitoring data available at the time and other factors considered.

The map in **Figure C-1 Figure 1**below depicts the potential nonattainment areas (counties) as identified by EPA for the revised PM_{2.5} annual standards based solely on the 2009-2011 air quality monitoring. The areas are depicted in the map for illustration purposes as a rough approximation of the potential areas that may be designated nonattainment, as they do not take into account other factors generally considered in making final designation determinations. The specific counties based on the 2009-2011 monitoring data are shown in **Table C-1**, which also shows the overlap of those nonattainment areas for the existing (2006) PM_{2.5} annual and/or daily (24-hour) standards, and indicates those areas not previously designated nonattainment. EPA predicted that data from future monitoring, 2011-2013, will possibly show continued decline in levels of PM and their precursors, resulting in fewer nonattainment areas than shown by the 66 counties approximated.

¹¹⁵ See list of counties (http://www.epa.gov/pm/2012/2020table.pdfand) and map (http://www.epa.gov/pm/2012/2020map.pdf) depicting EPA's predictions for 2020, available on EPA's website *Particulate Matter (PM): Regulatory Actions*, http://www.epa.gov/pm/actions.html.

 $^{^{116}}$ At the time of the June 2012 proposal, EPA had identified counties with monitors that showed concentrations of PM_{2.5} that would exceed the proposed revised range of the primary annual standard of 12 $\mu g/m^3$ to 13 $\mu g/m^3$ based on 2008-2010 monitoring data.

¹¹⁷ For additional information, see CRS Report R40096, 2006 National Ambient Air Quality Standards (NAAQS) for Fine Particulate Matter (PM2.5): Designating Nonattainment Areas, by Robert Esworthy.

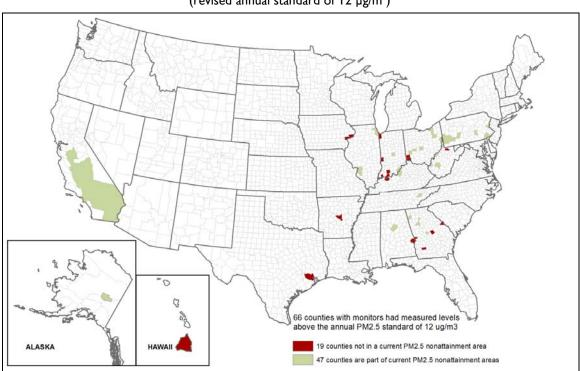


Figure C-I. Counties Not Meeting the January 2013 Revised Primary Annual PM_{2.5} NAAQS Based on 2009-2011 Air Monitoring Data as Predicted by EPA

(revised annual standard of 12 µg/m³)

Source: Created by CRS using data from the U.S. Environmental Protection Agency (EPA)— http://www.epa.gov/airquality/particlepollution/2012/20092011table.pdf. Base Map: Esri and U.S. Census. Projection: Lambert Conformal Conic. US_Counties_FineParticle_juzel.mxd. February 4, 2013. EPA maps and supporting documents regarding the January 2013 PM_{2.5} NAAQS revisions are available on EPA's website *Particulate Matter (PM): Regulatory Actions*, http://www.epa.gov/pm/actions.html.

Notes: Forty-seven of the projected counties shown on the map were in nonattainment areas for $PM_{2.5}$ NAAQS based on a comparison with areas designated nonattainment previously by EPA for the $PM_{2.5}$ 24-hour standard (35 µg/m³) as promulgated in 2006 and/or the annual standard (15 µg/m³) that was retained in 2006 at the 1997 level. Specific counties and their comparisons are shown in **Table C-1**. The designations are presented for illustrative purposes only. EPA will not designate areas as nonattainment for the revised $PM_{2.5}$ NAAQS based on 2009-2011 air monitoring data. Designations will most likely be based on 2011-2013 air monitoring data that the agency anticipates will indicate comparatively improved air quality.

Table C-I. Nonattainment Areas for the January 2013 24-Hour PM_{2.5} NAAQS as Estimated Using 2009-2011 Data, Final Designations 2006 24-Hour PM_{2.5} NAAQS October 8, 2009, and Final Designations for the 1997 PM_{2.5} NAAQS Annual

<u> </u>	1997 PM _{2.5}	2006 PM _{2.5}	
	NAAQS	NAAQS	2013 PM _{2.5} NAAQ
	EPA Final Designations	EPA Final Designations	Proxy Designations (based on 2009- 2011 Data)
	Annual Standard (15 µg/m³)	24-Hour Standard (35 µg/m³ 98 th)	Annual Standard (12 µg/m³)
Designation Areas	Counties and Part	ial Counties (p)	
ALABAMA			
Birmingham, AL ^a	Jefferson	Jefferson	Jefferson
	Shelby	Shelby	
	Walker (p)	Walker (p)	
Chattanooga, AL-TN-GA	Jackson (p)		
UNDEFINED ^b			Russell
ALASKA			
Fairbanks, AK		Fairbanks N. Star (p)	Fairbanks N. Star
ARIZONA			
Nogales, AZ			
Pinal, CA		Pinal (p) (designated February 3, 2011) ^c	
ARKANSAS			
UNDEFINED ^b			Pulaski
CALIFORNIA			
Chico, CA		Butte (p)	
Imperial County, CA		Imperial (p)	Imperial
Los Angeles, CA	Los Angeles (p)	Los Angeles (p)	Los Angeles
	Orange	Orange	
	Riverside (p)	Riverside (p)	Riverside
	San Bernardino (p)	San Bernardino (p)	San Bernardino
Sacramento, CA		El Dorado (p)	
		Placer (p)	
		Sacramento	
		Solano (p)	
		Yolo (p)	

	1997 PM _{2.5} NAAQS	2006 PM _{2.5} NAAQS	2013 PM _{2.5} NAAQ
	EPA Final Designations	EPA Final Designations	Proxy Designations (based on 2009- 2011 Data)
	Annual Standard (15 µg/m³)	24-Hour Standard (35 μg/m³ 98 th)	Annual Standard (I2 µg/m³)
Designation Areas	Counties and Pa	rtial Counties (p)	
San Francisco Bay Area, CA		Alameda	
		Contra Costa	
		Marin	
		Napa	
		San Francisco	
		San Mateo	
		Santa Clara	
		Solano (p)	
		Sonoma (p)	
San Joaquin Valley, CA	Fresno	Fresno	Fresno
	Kern (p)	Kern (p)	Kern
	Kings	Kings	Kings
	Madera	Madera	
	Merced	Merced	Merced
	San Joaquin	San Joaquin	
	Stanislaus	Stanislaus	Stanislaus
	Tulare	Tulare	Tulare
Yuba City-Marysville, CA		Sutter	
		Yuba (p)	
CONNECTICUT			
New York, NY-NJ-CT	Fairfield	Fairfield	
	New Haven	New Haven	
DELAWARE			
Philadelphia- Wilmington, PA-NJ-DE	New Castle	New Castle	
DISTRICT OF COLUMB	IA		
Washington, DC-MD-VA	Entire District		

	1997 PM _{2.5} NAAQS	2006 PM _{2.5} NAAQS	2013 PM _{2.5} NAAQS
	EPA Final Designations	EPA Final Designations	Proxy Designations (based on 2009- 2011 Data)
	Annual Standard (15 µg/m³)	24-Hour Standard (35 μg/m³ 98 th)	Annual Standard (12 µg/m³)
Designation Areas	Counties and Pa	rtial Counties (p)	
GEORGIA			
Atlanta, GA	Barrow		
	Bartow		
	Carroll		
	Cherokee		
	Clayton		Clayton
	Cobb		
	Coweta		
	De Kalb		
	Douglas		
	Fayette		
	Forsyth		
	Fulton		Fulton
	Gwinnett		
	Hall		
	Heard (p)		
	Henry		
	Newton		
	Paulding		
	Putnam (p)		
	Rockdale		
	Spalding		
	Walton		
Chattanooga, AL-TN-GA	Catoosa		
	Walker		
Macon, GA	Bibb		Bibb
	Monroe (p)		
Rome, GA	Floyd		Floyd

	EPA Final Designations Annual Standard (15 µg/m³)	2006 PM _{2.5} NAAQS	2013 PM _{2.5} NAAQ
		EPA Final Designations	Proxy Designations (based on 2009- 2011 Data) Annual Standard (12 μg/m³)
		24-Hour Standard (35 µg/m³ 98 th)	
Designation Areas	Counties and Pa	rtial Counties (p)	
UNDEFINED ^b			Dougherty
			Muscogee
			Richmond
			Wikinson
HAWAII			
UNDEFINED ^b			Hawaii
IDAHO			
Logan, UT-ID		Franklin (p)	
Pinehurst, ID			
ILLINOIS			
Chicago-Gary-Lake County, IL-IN	Cook		Cook
	DuPage		
	Grundy (p)		
	Kane		
	Kendall (p)		
	Lake		
	McHenry		
	Will		
St. Louis, MO-IL	Madison		Madison
	Monroe		
	Randolph (p)		
	St. Clair		St. Clair
INDIANA			
Chicago-Gary-Lake County, IL-IN	Lake		
	Porter		
Cincinnati-Hamilton, OH-KY-IN	Dearborn (p)		

	I997 PM _{2.5} NAAQS EPA Final Designations	2006 PM _{2.5} NAAQS	2013 PM _{2.5} NAAQ
		EPA Final Designations 24-Hour Standard (35 μg/m³ 98th)	Proxy Designations (based on 2009- 2011 Data)
	Annual Standard (15 µg/m³)		Annual Standard (12 µg/m³)
Designation Areas	Counties and Pa	rtial Counties (p)	
Evansville, IN	Dubois		Dubois
	Gibson (p)		
	Pike (p)		
	Spencer (p)		
	Vanderburgh		
	Warrick		
Indianapolis, IN	Hamilton		
	Hendricks		
	Johnson		
	Marion		Marion
	Morgan		
Lafayette-Frankfort, IN			
Louisville, KY-IN	Clark		Clark
	Floyd		Floyd
	Jefferson (p)		
Vincennes, IN			
UNDEFINED ^b			Lake
			Spencer
			Vanderbugh
			Vigo
IOWA			
Davenport-Moline-Rock Island, IA-IL			Scott
Muscatine, IA			Muscatine
KENTUCKY			
Cincinnati-Hamilton, OH-KY-IN	Boone		
	Campbell		
	Kenton		

	1997 PM _{2.5} NAAQS	2006 PM _{2.5} NAAQS	2013 PM _{2.5} NAAQS
	EPA Final Designations Annual	EPA Final Designations 24-Hour	Proxy Designations (based on 2009- 2011 Data) Annual
	Standard (15 µg/m³)	Standard (35 μg/m³ 98 th)	Standard (12 µg/m³)
Designation Areas	Counties and Pa	rtial Counties (p)	
Huntington-Ashland, WV-KY-OH	Boyd		
	Lawrence (p)		
Louisville, KY-IN	Bullitt		Bullitt
	Jefferson		Jefferson
Paducah-Mayfield, KY-IL			
UNDEFINED ^b			Daviess
MARYLAND			
Baltimore, MD	Anne Arundel		
	Baltimore City		
	Baltimore		
	Carroll		
	Harford		
	Howard		
Washington, DC-MD-VA	Charles		
	Frederick		
	Montgomery		
	Prince George's		
Martinsburg, WV- Hagerstown, MD	Washington		
MICHIGAN			
Detroit-Ann Arbor, MI	Livingston	Livingston	
	Macomb	Macomb	
	Monroe	Monroe	
	Oakland	Oakland	
	St. Clair	St. Clair	
	Washtenaw	Washtenaw	
	Wayne	Wayne	
Grand Rapids, MI			

	1997 PM _{2.5} NAAQS	2006 PM _{2.5} NAAQS	2013 PM _{2.5} NAAQS
	EPA Final Designations	EPA Final Designations	Proxy Designations (based on 2009- 2011 Data)
	Annual Standard (15 µg/m³)	24-Hour Standard (35 μg/m³ 98 th)	Annual Standard (Ι2 μg/m³)
Designation Areas	Counties and Pa	rtial Counties (p)	
MISSISSIPPI			
MISSOURI			
St. Louis, MO-IL	Franklin		
	Jefferson		
	St. Charles		
	St. Louis		
	St. Louis City		St. Louis City
MONTANA			
Libby, MT	Lincoln (p)		
NEW JERSEY			
New York, NY-NJ-CT	Bergen		
	Essex		
	Hudson		
	Mercer		
	Middlesex		
	Monmouth		
	Morris		
	Passaic	Passaic	
	Somerset	Somerset	
	Union	Union	
Philadelphia- Wilmington, PA-NJ-DE	Burlington	Burlington	
	Camden	Camden	
	Gloucester	Gloucester	

	1997 PM _{2.5} NAAQS	2006 PM _{2.5} NAAQS	2013 PM _{2.5} NAAQS
	EPA Final Designations	EPA Final Designations	Proxy Designations (based on 2009- 2011 Data)
	Annual Standard (15 µg/m³)	24-Hour Standard (35 μg/m³ 98 th)	Annual Standard (12 µg/m³)
Designation Areas	Counties and Pa	rtial Counties (p)	
NEW YORK			
New York, NY-NJ-CT	Bronx	Bronx	
	Kings	Kings	
	Nassau	Nassau	
	New York	New York	
	Orange	Orange	
	Queens	Queens	
	Richmond	Richmond	
	Rockland	Rockland	
	Suffolk	Suffolk	
	Westchester	Westchester	
NORTH CAROLINA			
Hickory, NC	Catawba		
Greensboro-Winston Salem- High Point, NC	Davidson		
	Guilford		
UNDEFINED			
ОНЮ			
Canton-Massillon, OH	Stark	Stark	
Cincinnati-Hamilton, OH-KY-IN	Butler		Butler
	Clermont		
	Hamilton		Hamilton
	Warren		
Cleveland-Akron- Lorain, OH	Ashtabula (p)		
	Cuyahoga	Cuyahoga	Cuyahoga
	Lake	Lake	
	Lorain	Lorain	
	Medina	Medina	
	Portage	Portage	
	Summit	Summit	Summit

	1997 PM _{2.5} NAAQS	2006 PM _{2.5} NAAQS	2013 PM _{2.5} NAAQ
	EPA Final Designations	EPA Final Designations 24-Hour Standard (35 µg/m³ 98 th)	Proxy Designations (based on 2009- 2011 Data)
	Annual Standard (15 µg/m³)		Annual Standard (12 µg/m³)
Designation Areas	Counties and Pa	rtial Counties (p)	
Columbus, OH	Coshocton (p)		
	Delaware		
	Fairfield		
	Franklin		Franklin
	Licking		
Dayton-Springfield, OH	Clark		Clark
	Greene		
	Montgomery		Montgomery
Huntington-Ashland, WV-KY-OH	Adams (p)		
	Gallia (p)		
	Lawrence		
	Scioto		
Parkersburg- Marietta, WV-OH	Washington		
Steubenville- Weirton, OH-WV	Jefferson	Jefferson	Jefferson
Wheeling, WV-OH	Belmont		
Youngstown, OH			
OREGON			
Klamath Falls, OR		Klamath (p)	
Oakridge, OR		Lane (p)	
PENNSYLVANIA			
Allentown, PA		Lehigh	
		Northampton	Northampton
Harrisburg-Lebanon-Carlisle, PA		Cumberland	
		Dauphin	
		Lebanon	Dauphin
		York	
Johnstown, PA	Cambria	Cambria	Cambria
	Indiana (p)	Indiana (p)	

	1997 PM _{2.5} NAAQS	2006 PM _{2.5} NAAQS	2013 PM _{2.5} NAAQS		
	EPA Final Designations	EPA Final Designations	Proxy Designations (based on 2009- 2011 Data)		
	Annual Standard (15 µg/m³)	24-Hour Standard (35 µg/m³ 98 th)	Annual Standard (12 µg/m³)		
Designation Areas	Counties and Partial Counties (p)				
Lancaster, PA	Lancaster	Lancaster			
Liberty-Clairton, PA	Allegheny (p)	Allegheny (p)	Allegheny		
Philadelphia-Wilmington, PA-NJ-DE	Bucks	Bucks			
	Chester	Chester	Chester		
	Delaware	Delaware	Delaware		
	Montgomery	Montgomery			
	Philadelphia	Philadelphia			
Pittsburgh-Beaver Valley, PA	Allegheny (p)	Allegheny (p)	Allegheny		
	Armstrong (p)	Armstrong (p)			
	Beaver	Beaver	Beaver		
	Butler	Butler			
	Greene (p)	Greene (p)			
	Lawrence (p)	Lawrence (p)			
	Washington	Washington	Washington		
	Westmoreland	Westmoreland	Westmoreland		
Reading, PA	Berks				
York, PA	York				
TENNESSEE					
Chattanooga, AL-TN-GA	Hamilton				
Clarksville, TN-KY					
Knoxville-Sevierville- La Follette, TN	Anderson	Anderson			
	Blount	Blount			
	Knox	Knox	Knox		
	Loudon	Loudon			
	Roane (p)	Roane (p)			

	1997 PM _{2.5} NAAQS EPA Final Designations	2006 PM _{2.5} NAAQS	2013 PM _{2.5} NAAQS
		EPA Final Designations	Proxy Designations (based on 2009- 2011 Data)
	Annual Standard (15 µg/m³)	24-Hour Standard (35 µg/m³ 98 th)	Annual Standard (12 µg/m³)
Designation Areas	Counties and Part	ial Counties (p)	
TEXAS			
UNDEFINED ^b			Harris
UTAH			
Logan, UT-ID		Cache (p)	
Provo, UT		Utah (p)	
Salt Lake City, UT		Box Elder (p)	
		Davis	
		Salt Lake	
		Tooele (p)	
		Weber (p)	
VIRGINIA			
Washington, DC-MD-VA	Alexandria City		
	Arlington		
	Fairfax City		
	Fairfax Co		
	Falls Church City		
	Loudoun		
	Manassas City		
	Manassas Park City		
	Prince William		
WASHINGTON			
Seattle-Tacoma, WA		Pierce (p)	
WEST VIRGINIA			
Charleston, WV	Kanawha	Kanawha	Kanawha
	Putnam	Putnam	
Huntington-Ashland, WV-KY-OH	Cabell		Cabell
	Mason (p)		
	Wayne		

	1997 PM _{2.5} NAAQS	2006 PM _{2.5} NAAQS	2013 PM _{2.5} NAAQS
	EPA Final Designations	EPA Final Designations	Proxy Designations (based on 2009- 2011 Data)
	Annual Standard (15 µg/m³)	24-Hour Standard (35 μg/m³ 98 th)	Annual Standard (12 µg/m³)
Designation Areas	Counties and Part	ial Counties (p)	
Martinsburg, WV-Hagerstown, MD	Berkeley		
Morgantown, WV			
Parkersburg- Marietta, WV-OH	Pleasants (p)		
	Wood		Wood
Steubenville- Weirton, OH-WV	Brooke	Brooke	Brooke
	Hancock	Hancock	Hancock
Wheeling, WV-OH	Marshall		Marshall
	Ohio		Ohio
UNDEFINED ^b			Marion
WISCONSIN			
Green Bay, WI			
Madison-Baraboo, WI			
Milwaukee-Racine, WI		Milwaukee	
		Racine	
		Waukesha	
	TOTALS		
	20 states and DC	18 states	16 states
	38 areas	31 areas	NA
	204 counties	120 counties	66 counties
	173 whole counties	90 whole counties	NA
	31 partial counties	30 partial counties	NA

Source: Compiled by CRS using data from EPA Fact Sheets accompanying the January 15, 2013, final PM NAAQS rule, and EPA PM Designation's websites. In some designated areas, EPA included cities in the total count of whole and partial counties, with the exception of the District of Columbia.

a. In the September 20, 2010, Federal Register, EPA announced its determination that a three-county (Jefferson, Shelby, and portion of Walker) Alabama nonattainment area (Birmingham) has attaining data for the 2006 24-hour PM_{2.5} NAAQS (75 Federal Register 57186, September 20, 2010). The clean air data determination was based on certified ambient air monitoring data showing the area monitored as in attainment for the 2006 24-hour PM_{2.5} NAAQS based on 2007-2009 data.

- b. The "designated areas" including one or more counties (or portions of counties) are as defined in the final designations for the 2006 PM_{2.5}. Those counties identified as potential nonattainment areas for the January 2013 revised standards that were not part of previously defined PM_{2.5} NAAQS designated areas are characterized as "UNDEFINED" designation areas.
- c. In a February 3, 2011 final notice, EPA published designations of three areas as "nonattainment" or "unclassifiable/attainment" for the 2006 24-PM_{2.5} NAAQS that were deferred in the November 13, 2009, promulgated designations, 76 Federal Register 6056-6066, http://www.epa.gov/pmdesignations/2006standards/documents/2011-01/FR-2011-01.pdf.
- d. In the August 25, 2008, Federal Register, EPA announced its determination that a three-county (Harrisburg, Lebanon, Carlisle) Pennsylvania nonattainment area for the 1997 PM_{2.5} NAAQS was in attainment (73 Federal Register 49949, August 25, 2008). The determination was based on certified ambient air monitoring data showing the area monitored as in attainment for the 1997 PM_{2.5} NAAQS since the 2004-2006 monitoring period.

Author Contact Information

Robert Esworthy Specialist in Environmental Policy resworthy@crs.loc.gov, 7-7236